

Contents lists available at ScienceDirect

Earth-Science Reviews

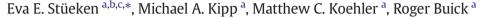
journal homepage: www.elsevier.com/locate/earscirev



CrossMark

Invited review

The evolution of Earth's biogeochemical nitrogen cycle



- ^a Department of Earth & Space Sciences and Astrobiology Program, University of Washington, Seattle, WA 98195-1310, USA
- b Department of Earth Sciences, University of California, Riverside, CA 92521, USA
- ^c Department of Earth & Environmental Sciences, University of St Andrews, St Andrews KY16 9AL, Scotland, UK

ARTICLE INFO

Article history: Received 11 December 2015 Received in revised form 31 May 2016 Accepted 20 July 2016 Available online 22 July 2016

Keywords: Nitrogen cycle Nitrogen isotopes Precambrian Evolution

ABSTRACT

Nitrogen is an essential nutrient for all life on Earth and it acts as a major control on biological productivity in the modern ocean. Accurate reconstructions of the evolution of life over the course of the last four billion years therefore demand a better understanding of nitrogen bioavailability and speciation through time. The biogeochemical nitrogen cycle has evidently been closely tied to the redox state of the ocean and atmosphere. Multiple lines of evidence indicate that the Earth's surface has passed in a non-linear fashion from an anoxic state in the Hadean to an oxic state in the later Phanerozoic. It is therefore likely that the nitrogen cycle has changed markedly over time, with potentially severe implications for the productivity and evolution of the biosphere. Here we compile nitrogen isotope data from the literature and review our current understanding of the evolution of the nitrogen cycle, with particular emphasis on the Precambrian. Combined with recent work on redox conditions, trace metal availability, sulfur and iron cycling on the early Earth, we then use the nitrogen isotope record as a platform to test existing and new hypotheses about biogeochemical pathways that may have controlled nitrogen availability through time. Among other things, we conclude that (a) abiotic nitrogen sources were likely insufficient to sustain a large biosphere, thus favoring an early origin of biological N2 fixation, (b) evidence of nitrate in the Neoarchean and Paleoproterozoic confirm current views of increasing surface oxygen levels at those times, (c) abundant ferrous iron and sulfide in the mid-Precambrian ocean may have affected the speciation and size of the fixed nitrogen reservoir, and (d) nitrate availability alone was not a major driver of eukaryotic evolution. © 2016 Elsevier B.V. All rights reserved.

Contents

4	1		224
Ι.	Introd	luction	22 I
2.	Nitrog	gen and redox	221
	2.1.	Current working model of Earth's redox evolution	
	2.2.	Nitrogen as a redox proxy	
	2.3.	Effects of ferruginous conditions on the nitrogen cycle	
	2.4.	Euxinia and nitrogen	
3.	The ni	itrogen isotope proxy in deep time	
	3.1.	A primer on nitrogen isotopes in geological samples	
	3.2.	The role of minor nitrogen pathways	225
			225
		3.2.2. Dissimilatory nitrate reduction to ammonium (DNRA)	226
		3.2.3. NH_3 volatilization	226
	3.3.	Preservation of nitrogen isotopes in the rock record	226
4.	The ge	eologic record of Earth's nitrogen cycle	227
	4.1.	Hadean and Paleoarchean (~4.6–3.5 Gyr)	228
	4.2.	Mesoarchean (3.5–2.8 Gyr)	228
	4.3.	Neoarchean (2.8–2.5 Gyr)	229
	4.4.	Paleoproterozoic (2.5–1.6 Gyr)	230
	4.5.	Mesoproterozoic (1.6–0.8 Gyr)	230

^{*} Corresponding author at: Department of Earth & Space Sciences and Astrobiology Program, University of Washington, Seattle, WA 98195-1310, USA. E-mail address: evast@uw.edu (E.E. Stüeken).

	4.6.	Neoproterozoic (1.0–0.5 Gyr)	231
	4.7.	Phanerozoic (since ~0.5 Gyr)	231
5.	Revisit	ting major themes in Precambrian nitrogen cycling	231
	5.1.	Was there a significant source of abiotically fixed nitrogen?	231
	5.2.	Was there an Archean 'nitrogen crisis'?	232
	5.3.	Was molybdenum a limiting constituent in nitrogen metabolisms?	233
	5.4.	Was the Precambrian Ocean rich in NH $_4^+$?	233
	5.5.	Could nitrous oxide have been a significant greenhouse gas in the Proterozoic?	234
	5.6.	Did the evolution of the nitrogen cycle play a role in eukaryogenesis?	234
6.	Conclu	asions	235
Ackn	owledg	gements	235
Apper	ndix A.	Supplementary data	235
Refe	rences		235

1. Introduction

Nitrogen is a major nutrient that is essential to all life on Earth and it is likely that this is no accident of chemical evolution, for at least three reasons. First, it is an abundant element in the cosmos and in Earth's atmosphere (Henry et al., 2000; Marty, 2012); second, it forms versatile covalent bonds with carbon that are integral to the functioning of organic biomolecules; and third, nitrogen is redox-active in the stability field of liquid water and is thus a potent source of electrochemical energy for biological metabolism (Schoepp-Cothenet et al., 2012). A better understanding of what constrained the evolution of life on Earth therefore demands a reconstruction of the biogeochemical nitrogen cycle over time; in particular its role as a limiting nutrient affecting biological evolution and ecology (Anbar and Knoll, 2002).

Evolution of the nitrogen cycle may also have had significant effects on the continued habitability of the Earth. The partial pressure of nitrogen gas (N₂) in the atmosphere controls the degree of pressurebroadening of greenhouse gas adsorption and thus surface temperature (Goldblatt et al., 2009). Moreover, some nitrogenous gaseous species are powerful greenhouse gases themselves, such as nitrous oxide (N2O) and nitrogen dioxide (NO2) (Byrne and Goldblatt, 2014). These gases can also affect climate indirectly by their role in the formation of ozone (O_3) , which is a powerful greenhouse agent in the troposphere. Ammonia (NH₃) is also a potent greenhouse gas but is often neglected due to its short atmospheric residence time resulting from rapid photolytic destruction. However, if NH₃ flux rates to the atmosphere are high, then this photolysis barrier can be overcome, with a resulting effect on surface temperatures (Kuhn and Atreya, 1979). Lastly, nitrogenous gas species can react with carbonaceous compounds to form aerosol hazes such as photochemical smog or organic particulates like the tholins of Titan. These have an anti-greenhouse effect and cool temperatures by physically blocking solar insolation.

The redox state of Earth's surface plays an important role in the biogeochemical nitrogen cycle because nitrogen is highly redox-active. Nitrate (NO_3^-) , the most oxidized nitrogen species (N(+V)), is stable under oxic conditions. Denitrification, i.e. reduction of nitrate to more reduced forms including N_2 (N^0), N_2O (N(+I)) or NH_4^+ $N^{(-III)}$, usually occurs at a higher Eh than reduction of ferric iron and sulfate (Fig. 1). The onset of widespread nitrification – the oxidation of NH_4^+ to NO_3^- – is thus plausibly linked to the appearance of oxygenic photosynthesis and the accumulation of O2 in atmosphere and oceans. The strong redox activity further suggests that the nitrogen cycle may have been linked to iron and sulfur cycles. In their reduced form, both Fe and S could have acted as electron donors during denitrification, whereas the oxidized species may have played a role in nitrogen remineralization, but the linkages are so far unclear. Furthermore, it has been hypothesized that extensive euxinia (anoxia with dissolved HS⁻) may have lowered the concentration of transition metals such as Mo or Cu in the Precambrian ocean (Anbar and Knoll, 2002; Buick, 2007a). Many of these elements are essential cofactors in the nitrogen cycle and their absence could have limited nitrogen bioavailability.

Over recent years, it has become apparent that the nitrogen biogeochemical cycle has changed markedly over geological time, especially during the Archean and Proterozoic (e.g. Ader et al., 2014; Garvin et al., 2009; Godfrey and Falkowski, 2009; Koehler et al., in review; Stüeken, 2013; Stüeken et al., 2015b; Stüeken et al., 2015c). These changes apparently occurred partly in response to biological evolution and partly as a result of varying environmental conditions, particularly the redox state of the ocean and atmosphere. In this paper, we will review these key events in nitrogen-cycle evolution, concentrating on the Precambrian when the most radical changes occurred. Based on inferred trends in the evolution of the nitrogen cycle, we will revisit key questions about abiotic and biotic nitrogen fixation, nitrogen speciation in seawater and the relationship between nitrogen availability and the evolution of eukaryotes.

2. Nitrogen and redox

2.1. Current working model of Earth's redox evolution

Nitrogen is redox-sensitive in the stability field of liquid water, and therefore the oxygenation of Earth's atmosphere and oceans has played a major role in the evolution of the global biogeochemical nitrogen

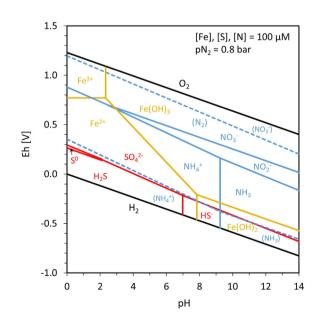


Fig. 1. Eh–pH diagram for nitrogen, sulfur and iron. Fe concentrations for the Archean are taken from Canfield (2005), sulfur concentrations for the Archean are from Habicht et al. (2002), nitrogen levels based on concentrations in the Black Sea (Brewer and Murray, 1973; Fuchsman et al., 2008). For nitrogen, solid lines = $NH_4^+/NH_3-NO_2^--NO_3^-$ system relevant for nitrification, dashed lines = $NH_4^+/NH_3-NO_2^--NO_3^-$ system relevant for denitrification. Overall patterns change little with variations in concentrations and pN_2 . Diagrams were constructed with thermodynamic data from Stumm and Morgan (1996).

cycle. Constraining the history of oxygen production and accumulation in surface environments is thus required to arrive at accurate reconstructions of nitrogen speciation and bioavailability through time. The oldest possible signs of oxygenic photosynthesis date back to 3.8 Gyr (reviewed in Buick, 2008). Recent work proposes a minimum age of 3.0 Gyr (Crowe et al., 2013; Planavsky et al., 2014a). However, prior to ~2.3 Gyr, atmospheric O_2 did not likely accumulate to $>10^{-5}$ times the present atmospheric levels (PAL), i.e. the threshold for massindependent fractionation (MIF) in sulfur isotopes (Pavlov and Kasting, 2002), and it may even have been significantly lower (Kurzweil et al., 2013). Before 2.75 Ga, oxidative weathering is thought to have been trivial on a global scale (Stüeken et al., 2012) and, if present, restricted to local areas where cyanobacteria may have been thriving (Crowe et al., 2013; Lalonde and Konhauser, 2015). There are no documented occurrences of euxinia in the Paleo- and Meso-Archean, suggesting that marine sulfate concentrations were very low, possibly <0.2 mM (Habicht et al., 2002). This may have changed around 2.75 Gyr when multiple lines of evidence, including elevated Mo, sulfide and organic carbon concentrations, and isotopic fractionations suggest that terrestrial and shallow marine environments became increasingly oxygenated (Eigenbrode and Freeman, 2006; Gregory et al., 2015; Kendall et al., 2010; Kurzweil et al., 2013; Kurzweil et al., 2015; Siebert et al., 2005; Wille et al., 2007; Zerkle et al., 2012). The deep ocean probably continued to be anoxic in the late Archean, but euxinia developed along some continental margins, at least temporarily (e.g. Reinhard et al., 2009; Scott et al., 2011). Oxidative weathering of the continents may have become more important (Stüeken et al., 2012), particularly during temporary and possibly local increases of free O2 in surface environments as indicated by geochemical evidence for pulses of enhanced oxidative weathering (Anbar et al., 2007; Kendall et al., 2015a; Stüeken et al., 2015a). Such oxidative weathering pulses can be reconciled with the persistence of sulfur MIF throughout this time, because oxygen production and weathering may have been restricted to microbial mats on land while the atmosphere stayed anoxic (Lalonde and Konhauser, 2015). This model is also consistent with the record of redox-sensitive minerals that rule out oxygen accumulation in river waters (England et al., 2002; Johnson et al., 2014; Rasmussen and Buick, 1999). Furthermore, the MIF signature can be reworked from older sediments, which may thus overprint intervals where MIF production was subdued (Reinhard et al., 2013a).

The disappearance of MIF in the early Paleoproterozoic rock record, around 2.4–2.3 Gyr, combined with photochemical models, suggests

that atmospheric pO_2 rose permanently above 10^{-5} PAL, quenching sulfur MIF production and causing the "Great Oxidation Event" (GOE) (Bekker et al., 2004; Luo et al., 2016; Pavlov and Kasting, 2002). It has been proposed that oxygen levels may even have approached modern levels during a brief "O2 overshoot" between 2.3 Gyr and 2.05 Gyr and then declined again afterwards (Bekker and Holland, 2012; Partin et al., 2013). According to models based on Cr isotopes, oxygen may have been as low as 10^{-3} PAL during the Mesoproterozoic (Planavsky et al., 2014b). Sulfur isotopes and evaporites indicate that marine sulfate concentrations probably tracked pO2 with a peak during the Paleoproterozoic (Planavsky et al., 2012; Schröder et al., 2008), followed by a minimum between ~1.7 Ga and ~1.0 Ga (Kah et al., 2004; Luo et al., 2014b; Scott et al., 2014). The Mesoproterozoic ocean was likely ferruginous at depth, but euxinia apparently prevailed along continental margins (Arnold et al., 2004; Planavsky et al., 2011; Sperling et al., 2015). Atmospheric pO₂ probably reached near-modern levels during the "Neoproterozoic Oxygenation Event" (NOE) between 0.8 Gyr and 0.65 Gyr (Kah and Bartley, 2011; Och and Shields-Zhou, 2012; Planavsky et al., 2014b), but the deep ocean may not have become permanently oxygenated until the rise of land plants in the Devonian (Dahl et al., 2010; Sperling et al., 2015; but see Chen et al., 2015, for an alternative view).

2.2. Nitrogen as a redox proxy

Nitrogen undergoes redox transformations at moderately high Eh levels, which makes it a useful proxy for oxygen abundances. Nitrate has a higher redox potential than ferric iron and sulfate, i.e. it is stable at higher Eh except under acidic conditions and extremely low Fe²⁺ concentration (Fig. 1). Hence sulfate and Fe³⁺ are usually not strong enough oxidizers to produce nitrate or nitrite from organic-bound NH_4^+ . Iron oxides can only oxidize NH_4^+ to NO_2^- or NO_3^- at pH 6-8 if NH₄⁺ concentrations are at least in the 100 μM range at vanishingly low NO₂ (<nM) while Fe²⁺ levels are less than a few nM (Fig. 2a), which is unrealistic for the iron-rich Precambrian ocean (Section 2.3). Photosynthetic oxidation of NH₄⁺ is unknown; the only photosynthetic pathway in the nitrogen cycle that has so far been detected oxidizes NO_2^- to NO_3^- (Griffin et al., 2007). Hence free O_2 appears to be a prerequisite for the production of significant amounts of nitrate under neutral to alkaline conditions. MnO₂ may be the only alternative oxidizer that can take NH_4^+ to NO_3^- (as well as to NO_2^- and N_2) over a wide pH range (Hulth et al., 1999; Luther et al., 1997), but unlike ferric iron,

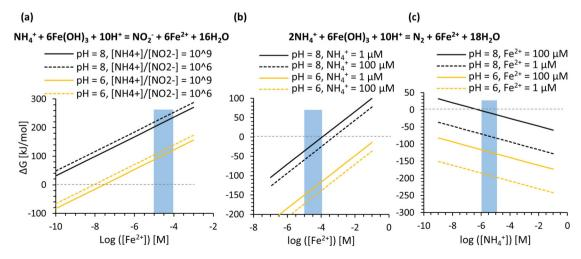


Fig. 2. Thermodynamic feasibility of iron-driven ammonium oxidation to NO_2^- and N_2 . Calculations were made with thermodynamic data from Stumm and Morgan (1996). (a) ΔG_r for oxidation to NO_2^- as a function of Fe^{2+} ratios for pH 6 (yellow) and pH 8 (black) at $[NH_4^+]/[NO_2^-]$ ratios of Fe^{2+} ratios of Fe^{2+} levels proposed for the Archean (Canfield, 2005). (b) ΔG_r for oxidation to Fe^{2+} levels proposed for the Archean (Canfield, 2005). (b) ΔG_r for oxidation to Fe^{2+} levels proposed for Fe^{2+} for pH 6 (yellow) and pH 8 (black) with Fe^{2+} concentrations of Fe^{2+} (as a function of dissolved Fe^{2+} for pH 6 (yellow) and pH 8 (black) with Fe^{2+} concentrations of Fe^{2+} (dashed) and Fe^{2+} (as a function of Fe^{2+} for pH 6 (yellow) and pH 8 (black) with Fe^{2+} concentrations of Fe^{2+} (as a function of Fe^{2+} for pH 6 (yellow) and pH 8 (black) with Fe^{2+} concentrations of Fe^{2+} for Fe^{2+} (as a function of Fe^{2+} for Fe^{2+} for pH 6 (yellow) and pH 8 (black) with Fe^{2+} concentrations of Fe^{2+} for Fe^{2+}

which can be produced by anoxygenic photosynthesizers, MnO₂ requires O₂ itself, and it is not clear if Mn-driven ammonium oxidation actually occurs in marine settings (Thamdrup and Dalsgaard, 2000). The inference of nitrification at any time in Earth's history therefore implies the presence of at least some appreciable amount of O_2 in surface waters. A quantitative estimate is difficult, but it needs to be high enough that the amount of nitrate that is produced can become a major nitrogen source. Otherwise it would not be detectable in the $\delta^{15}N$ record (Section 3.1). For illustration, the maximum nitrate concentration in the Black Sea, where nitrate is too scarce to leave an isotopic signature (Fulton et al., 2012), is roughly 3.5 μM (Fuchsman et al., 2008), whereas the open ocean has concentrations up to around 35 µM with nitrate being the major nitrogen source (Sverdrup et al., 1942). The threshold may lie somewhere between these two bounds, but it is probably variable, depending on productivity and the relative abundances of prokaryotes and eukaryotes.

2.3. Effects of ferruginous conditions on the nitrogen cycle

A characteristic feature of most of the Precambrian ocean is the abundance of dissolved ferrous iron (Fe²⁺) in the deep sea (Poulton and Canfield, 2011). Canfield (2005) estimated concentrations of 40–120 μM in the Archean compared to <1 nM today (Moore and Braucher, 2007), which raises the question about potential effects on the nitrogen cycle. Possible routes include (a) oxidation of NH₄⁺ by Fe³⁺, and (b) reduction of NO₂⁻ or NO₃⁻ by Fe²⁺. As noted above, irondriven NH₄⁺ oxidation to NO₂⁻ or NO₃⁻ is thermodynamically infeasible under realistic marine conditions (pH ~ 6–8, Grotzinger and Kasting, 1993) with μM amounts of Fe²⁺. However, NH₄⁺ can be oxidized to N₂ via the following reaction:

$$6Fe(OH)_3 + 2NH_4^+ + 10H^+ \rightarrow 6Fe^{2+} + N_2 + 18H_2O$$
 (1)

Between pH 6 and 8, ΔG_r is negative, i.e. the reaction is favored, if $[{\rm Fe}^{2+}]$ is $100\,\mu{\rm M}$ or less and $[{\rm NH}_4^+]$ is $1\,\mu{\rm M}$ or higher (Fig. 2b,c). For comparison, the Black Sea has up to $100\,\mu{\rm M}$ NH $_4^+$ at depth (Brewer and Murray, 1973). Given the abundance of iron-oxide-bearing banded iron formation in the Archean and Paleoproterozoic (Isley and Abbott, 1999), this mechanism could have constituted a significant sink of nitrogen from the ocean and provided a nitrogen flux back to the atmosphere prior to the widespread appearance of denitrification in the Paleoproterozoic (Section 4.4).

The reduction of NO_2^- or NO_3^- by Fe^{2+} could also have been important, following either one of the two following reactions:

$$6Fe^{2+} + NO_2^- + 16H_2O \rightarrow 6Fe(OH)_3 + NH_4^+ + 10H^+$$
 (2)

$$6Fe^{2+} + 2NO_2^- + 14H_2O \rightarrow 6Fe(OH)_3 + N_2 + 10H^+$$
 (3)

Between pH 6 and pH 8 and with 1–100 μ M [Fe²⁺] and 0.8 bar N₂, both reactions are thermodynamically feasible ($\Delta G_r < -150 \text{ kJ/mol}$), even with an unrealistic amount of 1 M [NH₄⁺] and as little as 1 nM $[NO_2^-]$. The overall conclusion does not change if NO_3^- is used instead of NO_2^- . Importantly, ΔG_r is always significantly more negative if N_2 rather than NH₄⁺ is the end-product. Hence reaction 3 would usually be favored. Both reactions can be catalyzed by chemolithoautotrophic microbes over a wide range of temperatures, but the reduction to NH₄ seems to be less common (Weber et al., 2006). Under ambient temperatures, microbial catalysis greatly accelerates nitrite and nitrate reduction (Weber et al., 2001), but it could occur abiotically under hydrothermal conditions (Brandes et al., 1998; Summers and Chang, 1993). As discussed in Section 5.1, this pathway could have lessened the supply of lightning-derived NO_x to the earliest biosphere or prebiotic reaction networks, because a significant fraction of NO_x would likely have been returned to the atmosphere as N2 gas instead of being converted into the more bioavailable form NH₄⁺

Another implication of denitrification with ferrous iron is that nitrate and nitrite concentrations must have been negligible in the Precambrian deep ocean. Euxinic zones would have also excluded nitrate from the water column, because like Fe²⁺, HS⁻ and other reduced sulfur compounds are powerful nitrate reductants (Shao et al., 2010). The same is true for Mn²⁺ (Luther et al., 1997), H₂ (Karanasios et al., 2010) and CH₄ (Raghoebarsing et al., 2006).

2.4. Euxinia and nitrogen

The observations of sulfide-driven denitrification (Section 2.1, Shao et al., 2010), combined with the significantly higher metabolic energy gain from nitrate reduction compared to sulfate reduction (Froelich et al., 1979) has led to the hypothesis that euxinia and nitrate are mutually exclusive (Boyle et al., 2013). In other words, one should never see evidence of both in the same sample. Where euxinia is observed, N₂fixation should have been the dominant mode of nitrogen acquisition. At first glance, this hypothesis is not borne out by existing data, because there are numerous high $\delta^{15}N$ values reflecting nitrate uptake (Section 3.1) in euxinic black shales from Archean and Proterozoic basins; nitrogen isotopes are not correlated with pyritization of reactive iron, which usually increases with intensification of euxinia (Fig. 3). This observation can perhaps be reconciled with thermodynamics if the water column in these basins was strongly stratified. Iron speciation, which is the most commonly used proxy for detecting euxinia (Poulton and Canfield, 2005; Raiswell et al., 1988), primarily reflects bottom water conditions close to the sediment-water interface; it is not directly sensitive to processes in the surface ocean. The dominant mode of nitrogen metabolism, on the other hand, is controlled by regions of highest productivity, which is usually the photic zone. Biomass produced in the photic zone will eventually sink and carry its nitrogen isotopic signature to the sediments. Hence the combination of the two proxies – δ^{15} N and iron speciation – may in fact be a powerful tool to reconstruct gradients from oxic surface waters to euxinic or ferruginous bottom waters. If both nitrate and euxinia are reflected in sediments, then it may imply that the chemocline did not extend up into the photic zone.

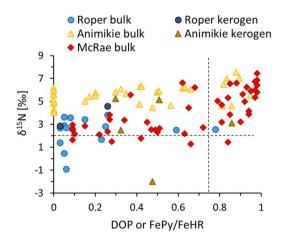


Fig. 3. δ^{15} N versus iron pyritization. DOP = degree of pyritization, defined as Fe_{Py}/ (Fe_{Py} + Fe_{HCI}), where Fe_{Py} = pyrite-bound iron and Fe_{HCI} = HCI-soluble iron; euxinia is inferred above ~0.75 (vertical dashed line) (Raiswell et al., 1988). Fe_{Py}/Fe_{HR} stands for Fe_{Py} over highly reactive iron, which comprises iron bound in carbonate, iron oxides and pyrite; euxinia is inferred above 0.7–0.8, if the ratio of Fe_{HR} over total iron exceeds 0.38 (Poulton and Canfield, 2005), which is fulfilled in these samples. Therefore, both methods provide comparable results. DOP applies to the Roper Gp (1.4 Gyr, Koehler et al., in review; Shen et al., 2003), Fe_{Py}/Fe_{HR} applies to data from the Mt. McRae Fm (2.5 Gyr, Garvin et al., 2009; Reinhard et al., 2009) and from the Animikie Gp (1.86 Gyr, Godfrey and Falkowski, 2009; Poulton et al., 2004). Aerobic nitrogen cycling is commonly inferred where δ¹⁵N is greater than ~+2% (horizontal dashed line). Data points in the top right quadrant violate the model of Boyle et al. (2013).

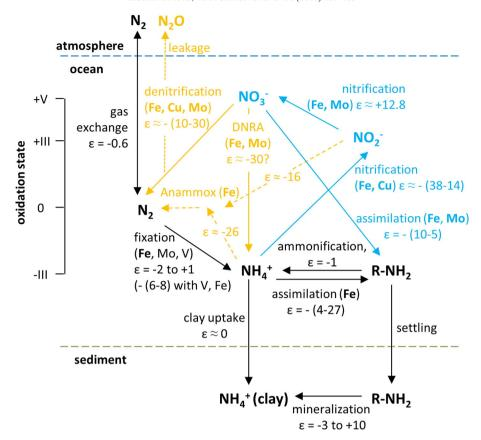


Fig. 4. Illustration of the marine nitrogen cycle. Essential metal cofactors are in bold. Black pathways show an anaerobic nitrogen cycle as envisioned for the earlier Archean, blue pathways mark oxic processes, and orange mark suboxic processes. Oxic and suboxic pathways did probably not radiate until the Neoarchean. See Table 1 and text for references. Adapted from Stüeken (2013) with additional information from McCready et al. (1983); Zhang et al. (2014) and Brunner et al. (2013). (For interpretation of the references to colour in this figure legend, the reader is referred to the web version of this article.)

Biomarker evidence may be used to test this hypothesis (e.g. Brocks et al., 2005).

3. The nitrogen isotope proxy in deep time

Stable nitrogen isotopes (99.6337% ¹⁴N and 0.3663% ¹⁵N) are the most widely used tool for reconstructing nitrogen cycling in ancient environments, because they are fractionated by several permil during many biogeochemical reactions (Fig. 4) (Casciotti, 2009; Robinson, 2001). Atmospheric N₂, the largest surface reservoir of nitrogen, is used as a reference standard and therefore has a $\delta^{15}N$ value of 0%, where $\delta^{15}N = [(^{15}N/^{14}N)_{sample}/(^{15}N/^{14}N)_{air}-1] \cdot 1000$. In the following, fractionations will be defined as $\epsilon \approx \delta^{15}N_{product} - \delta^{15}N_{reactant}$, i.e. positive values indicate that the product is isotopically heavier.

3.1. A primer on nitrogen isotopes in geological samples

Biological nitrogen fixation (diazotrophy; reduction of N_2 to NH_4^+ , Table 1) with the most common Mo-based nitrogenase enzyme imparts a small fractionation of -1% on average with a range from -2% to +1%, except under Fe^{2+} rich conditions or in thermophilic cultures where it can be as large as -4% (Nishizawa et al., 2014; Zerkle et al., 2008; Zhang et al., 2014). Alternative nitrogenases containing V or Fe instead of Mo are less efficient and impart fractionations of -6% to -8% (Zhang et al., 2014); there is so far no evidence of biological N_2 fixation by alternative nitrogenases in the Precambrian $\delta^{15}N$ record (Section 4). Diagenetic remineralization of organic-bound ammonium to dissolved NH_4^+ renders residual biomass isotopically heavier by 1.4–2.3% under oxic conditions (Freudenthal et al., 2001; Lehman et al., 2002; Moebius, 2013), but under anoxic conditions the effect is probably

much smaller and maybe even reversed if light nitrogen is added by anaerobic diazotrophs (Lehman et al., 2002; Robinson et al., 2012) (Section 3.2). In an anoxic environment where fixed nitrogen is scarce and Mo-based nitrogen fixation is the major mode of nitrogen acquisition, one would thus expect δ^{15} N values between -2% and +1% in carbonaceous sediments. The Black Sea is a modern example (Fulton et al., 2012); anoxic events in the Cretaceous oceans with values down to -7% may represent cases where alternative nitrogenases were dominant (Zhang et al., 2014).

The NH₄⁺ that is released during organic matter degradation can accumulate in anoxic waters such as the modern Black Sea (Fuchsman et al., 2008) and serve as a nitrogen source. Non-quantitative NH₄⁺ assimilation imparts a fractionation of up to -27% when $[NH_4^+] > 20 \,\mu\text{M}$, but the fractionation decreases to -4% at lower concentrations (Hoch et al., 1992; Pennock et al., 1996; Waser et al., 1998). Under NH₄ replete conditions one may thus expect light biomass in underlying sediments (i.e. organisms that assimilated a small proportion of the available NH₄ pool) and a complementary heavy reservoir in sediments elsewhere, representing uptake of the residual heavy dissolved NH₄⁺. There is no known modern example of this scenario, because in the case of the Black Sea, the dissolved NH₄⁺ does not reach far into the photic zone where most productivity occurs (Fuchsman et al., 2008). However, this mechanism has been invoked for Cretaceous anoxic events (Higgins et al., 2012) and the late Paleoproterozoic (Papineau et al., 2009).

In the presence of O_2 , NH_4^+ is rapidly re-oxidized ('nitrified') to NO_2^- ($\epsilon=+14\%$ to +38%, Casciotti et al., 2003) and subsequently to NO_3^- ($\epsilon=-13\%$, Casciotti, 2009). In sum, the resulting NO_3^- is thus isotopically lighter than the original biomass. Nitrification is rapid and has been observed at nM O_2 levels in marine oxygen minimum zones (Füssel

Pathway		Reaction	Metals	Fractionation [‰]
N ₂ fixation		$N_2 + 6e^- + 8H^+ \rightarrow 2NH_4^+ (\rightarrow org-NH_2)$	Fe, Mo, (V)	Fe, V: -8 to -6 . Mo: -2 to $+1$ (-4 with Mo in high Fe)
Ammonification		$org-NH_2 + 2H^+ \rightarrow NH_4^+$		+1
Ammonium assimilation		$NH_4^+ \rightarrow org-NH_2 + H^+$	Fe	-4 to -27
Nitrification	net:	$NH_4^+ + 3H_2O \rightarrow NO_3^- + 8e^- + 10H^+$	Fe, Mo, Cu	-1 to -25
	int:	$NH_4^+ + H_2O \rightarrow NH_2OH + 2e^- + 5H^+$	Fe, Cu	
		$NH_2OH + H_2O \rightarrow NO_2^- + 4e^- + 5H^+$	Fe	
		$NO_2^- + H_2O \rightarrow NO_3^- + 2e^- + 2H^+$	Fe, Mo	
Nitrate assimilation		$NO_3^- + 8e^- + 10H^+ \rightarrow NH_4^+ + 3H_2O (\rightarrow org-NH_2)$	Fe, Mo	-5 to -10
Denitrification	net:	$2NO_3^- + 10e^- + 12H^+ \rightarrow N_2 + 6H_2O$	Fe, Mo, Cu	-5 to -30
	int:	$NO_3^- + 2e^- + 2H^+ \rightarrow NO_2^- + H_2O$	Fe, Mo	
		$NO_2^- + e^- + 2H^+ \rightarrow NO + H_2O$	Fe, (Cu)	
		$2NO + 2e^- + 2H^+ \rightarrow N_2O + H_2O$	Fe, (Cu)	
		$N_2O + 2e^- + 2H^+ \rightarrow N_2 + H_2O$	Cu	
DNRA		$NO_3^- + 8e^- + 10H^+ \rightarrow NH_4^+ + 3H_2O$	Fe, Mo	-30(?)
ANAMMOX	net:	$NO_2^- + NH_4^+ \rightarrow N_2 + 2H_2O$	Fe, Cu?	-26 on NH4+, -16 on NO ₂
	int:	$NO_2^- + 2H^+ + e^- \rightarrow NO + H_2O$	Fe, Cu?	
		$NO + NH_4^+ + 2H^+ + 3e^- \rightarrow N_2H_4 + H_2O$	Fe	
		$N_2H_4 \rightarrow N_2 + 4H^+ + 4e^-$	Fe	

et al., 2012; Thamdrup et al., 2012). One would thus expect it to go to completion in most cases without leaving an isotopic trace in the geologic record. However, incomplete nitrification has been reported from sediments in the Bering Sea where biomass becomes increasingly heavy from assimilation of the residual NH₄ (Granger et al., 2011; Morales et al., 2014). The light NO₂ was lost by subsequent denitrification. It is unlikely that this mechanism is important on a global scale, because it lacks an output channel of heavy nitrogen from seawater and would thus throw the marine nitrogen cycle out of balance, counter to what is observed (Sigman et al., 2009). But it could presumably occur in individual basins, as proposed for late Archean lakes (Thomazo et al., 2011). It may be recognizable by a large scatter in sedimentary δ^{15} N data as in the modern Bering Sea where organic N ranges from +2% to +18% (Morales et al., 2014). This scatter may result from fluctuations between complete and incomplete nitrification over short timescales.

When nitrification goes to completion, the resulting NO₃ becomes a major source of nitrogen for aerobic organisms. Fractionations associated with NO₃ assimilation are often not expressed because assimilation typically goes to completion (Altabet and Francois, 1994; Thunell et al., 2004), except in modern Arctic settings (Somes et al., 2010). Under oxic conditions, marine sediments therefore approach the isotopic composition of NO₃ in the overlying water column (Altabet and Francois, 1994; Thunell et al., 2004). This value is on average +5% in the modern ocean (range mostly between +3% and +14%), which is largely a result of isotopic fractionations imparted by denitrification. According to the canonical view, roughly 25% of all NO_3^- is denitrified to N_2 in oxygen minimum zones with an average fractionation of -25% (range -5% to -30%) and ~75% is denitrified in sediments with net fractionations of 0% (Devol, 2015; Sigman et al., 2009). Water-column denitrification thus returns isotopically light N_2 to the atmosphere ($\delta^{15}N_{N2} \sim -20\%$), pushing residual NO_3^- up to +5% (Fig. 5). Sedimentary denitrification acting on this residual heavy NO₃ pool then returns heavy N₂ to the atmosphere ($\delta^{15}N_{N2} \sim +5\%$) because it does not impart any additional fractionation. More recent work suggests that sedimentary denitrification imparts a net fractionation of -3% (Kessler et al., 2014; Rooze and Meile, 2016), i.e. producing N_2 gas with $\delta^{15}N_{N2}=+2\%$, while water-column denitrification only has a net fractionation of -12.5% $(\delta^{15}N_{N2} = -7.5\%)$ (Kritee et al., 2012; Rooze and Meile, 2016). In that case, the mass balance of the two processes would be 68% to 32%. Some denitrification may also be taken up by anammox (Section 3.2.1). In both models, the two return pathways lead to an isotopically balanced system. Deposition of biomass constitutes another heavy sink ($\delta^{15}N_{org} \sim +5\%$), but it is comparatively minor under oxic conditions and has probably been balanced by volcanism and/or weathering of sedimentary rocks over geologic timescales (Berner, 2006). Unaltered ancient marine sediments that contain organic matter and fall within the modern marine range of +3 to +14% are usually interpreted as reflecting an aerobic nitrogen cycle as in today's ocean (see Algeo et al., 2014, and Stüeken et al., 2015a, 2015b, 2015c, for compilations of references). The absolute value will depend on the ratio of water-column to sedimentary denitrification, the net fractionation associated with water-column denitrification, contributions of anammox and DNRA (Section 3.2.2), and possible admixtures of diazotrophic biomass with a composition around -1%. Independent constraints on those parameters are usually lacking, and so elevated δ^{15} N values are strictly speaking a qualitative rather than a quantitative proxy for aerobic nitrogen cycling.

3.2. The role of minor nitrogen pathways

The following pathways are less well explored, but may have been important in some environments or certain time periods.

3.2.1. Anaerobic ammonium oxidation (anammox)

Anaerobic ammonium oxidation coupled to nitrite reduction (abbreviated anammox) was only recognized relatively recently (Mulder et al., 1995; Van de Graaf et al., 1995), but it appears to play a significant role in nitrogen cycling in modern oxygen minimum zones (Kalvelage et al., 2013; Lam et al., 2009). This metabolism converts nitrite and ammonium to N_2 via a hydrazine (N_2H_4) intermediate. At present, it is unclear whether the essential nitrogen transforming enzymes utilize iron or copper cofactors. Phylogenetic analysis has identified both iron and copper binding domains in the genome of annamox bacteria (Ali et al., 2015), and copper limitation of anammox activity has been observed in the field (Jacquot et al., 2013). The evolutionary history of anammox is also poorly known. Since it has only been documented from a single bacterial phylum (Planctomycetes), it may be a recent evolutionary invention (Strous et al., 1999; Strous et al., 2006) (but see Brochier and Philippe, 2002, for an alternative view). However, the ingredients for anammox - ammonium and nitrite - may have existed in appreciable abundances in parts of the ocean since the late Archean, especially at times when the ocean was stratified (Sections 2.1, 2.4, 4.3). Unfortunately, the nitrogen isotopic fractionations imparted by anammox

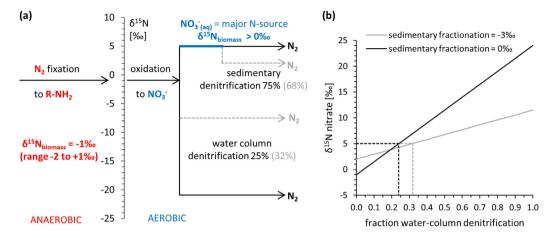


Fig. 5. Nitrogen isotope mass balance in the modern ocean. (a) Mass balance, model, following the general formulation: $\delta^{15}N_{N22tmosphere} + \epsilon_{N2fixation} = \delta^{15}N_{NO3-} + \epsilon_{denitrification}$, where $\epsilon_{denitrification} = f_{sedimentary} + f_{watercolumn} \cdot \epsilon_{watercolumn} \cdot \epsilon_{watercolumn}$. Nitrogen enters the system via N₂ fixation with an average fractionation of -1% ($\epsilon_{N2fixation}$). In anoxic settings, this constitutes the major nitrogen source. In oxic settings, aerobic nitrogen cycling quantitatively converts NH₄⁺ released from biomass into NO₃⁻ without net fractionation. The resulting NO₃⁻ with $\delta^{15}N_{NO3-}$ is reduced back to N₂ in locally suboxic regions in the water column and in sediments. Black solid arrows = traditional model, where water-column fractionation imparts a large fractionation of -25% ($\epsilon_{watercolumn}$), but only makes up ~25% of all denitrification ($f_{watercolumn}$). Sedimentary denitrification ($f_{sedimentary}$) imparts no significant net fractionation ($\epsilon_{sedimentary}$). Grey dashed arrows = new emerging model, where sedimentary denitrification imparts a small fractionation of -3% and water-column denitrification imparts a smaller net fractionation of -12.5% on average. Adapted from Sigman et al. (2009). (b) The effect of the degree of water-column denitrification on the composition of residual NO₃⁻. Black = traditional model without fractionation in sediments; grey = new model with fractionation of -3% in sediments. Dashed lines = mass balance in the modern ocean where $\delta^{15}N_{NO3-} \approx +5\%$. The composition of NO₃⁻ is transferred to biomass (and hence sediments) via quantitative NO₃⁻ assimilation in the photic zone. A higher degree of water-column denitrification can result in heavier $\delta^{15}N$ values.

bacteria are too similar to those of canonical denitrifiers to distinguish between the two metabolisms in the geologic record (Brunner et al., 2013).

3.2.2. Dissimilatory nitrate reduction to ammonium (DNRA)

There are additional biotic nitrogen transformation pathways that may play important biogeochemical roles, but at the moment are poorly understood. One is the dissimilatory nitrate reduction to ammonium (DNRA). All denitrifiers are capable of reducing nitrate as the first step of canonical denitrification, but denitrification continues toward an end product of N₂ gas while DNRA produces ammonium. This process has long been known to occur in sediments (Sørensen, 1978), and it has recently been observed in the water column of the Namibian oxygen minimum zone (Kartal et al., 2007). In the water column, DNRA may provide up to 100% of the ammonium utilized by anammox bacteria (Kartal et al., 2007; Lam et al., 2009), while in some coastal settings, DNRA is thought to be responsible for ~30% of all nitrate reduction (Giblin et al., 2013). It is therefore an important biogeochemical process.

The isotopic fractionation associated with DNRA has not yet been studied systematically, but may be on the order of -30% with the residual nitrate becoming heavier (McCready et al., 1983). If so, then DNRA may be difficult to distinguish from denitrification, unless evidence of both the light ammonium and the heavy nitrate are preserved separately in different samples from the same basin. So far, no dataset exists where this is the case. Establishing the importance of DNRA in the Precambrian is important, because unlike denitrification to N_2 , DNRA retains all nitrogen in the marine ecosystem, provided that the resulting NH_4^+ is not subsequently consumed by anammox.

3.2.3. NH₃ volatilization

Large positive fractionations can also occur under anoxic conditions if the pH of the water column is highly alkaline. At standard conditions, dissolved NH_4^+ dissociates to NH_3 with a pKa of 9.25 (i.e. at pH 9.25, both species exist at equal abundances), and NH_3 can be lost by volatilization with a fractionation of -45% (Li et al., 2012). The residual heavy NH_4^+ can be preserved in biomass. This mechanism has been reported from modern and ancient alkaline lakes (Stüeken et al., 2015c; Talbot and Johannessen, 1992).

3.3. Preservation of nitrogen isotopes in the rock record

A major challenge in nitrogen isotope studies of ancient rocks is the potential for diagenetic and metamorphic alteration (reviewed by Ader et al., 2016; Robinson et al., 2012). Diagenetic effects differ markedly between anoxic and oxic depositional environments. Under oxic diagenetic conditions in both natural and laboratory settings, δ^{15} N values of bulk sediments can increase by up to ~4%, especially when sedimentation rates are low and the exposure to oxygen is relatively long (e.g. Altabet et al., 1999; Freudenthal et al., 2001; Lehman et al., 2002). This increase is likely due to isotopic fractionations during NH₄⁺ release and partial oxidation in pore waters (Moebius, 2013; Prokopenko et al., 2006). In contrast, diagenesis under anoxic conditions, or under oxic conditions with high sedimentation rates, only imparts small isotopic fractionations of <1%, making bulk sedimentary nitrogen slightly lighter (Altabet et al., 1999; Lehman et al., 2002; Thunell et al., 2004). Anoxic diagenesis therefore has minimal effect on the utility of the $\delta^{15}N$ proxy in deep time. Importantly, this is despite the fact that more than half of the organic nitrogen can be converted to clay-bound NH₄⁺ within the sediments (Müller, 1977; Rosenfeld, 1979; Schroeder and McLain, 1998). The conclusion that the effects of anoxic alteration are small is further supported by the preservation of consistent δ¹⁵N offsets between biomarkers and bulk sediments from redoxstratified basins (Higgins et al., 2010; Higgins et al., 2012; Sachs and Repeta, 1999). Overall, light $\delta^{15}N$ values (<+2%) consistent with anaerobic nitrogen cycling are likely close to primary compositions, whereas positive $\delta^{15}N$ values (> + 2%), which are commonly interpreted as evidence of aerobic nitrogen cycling, may have been altered and elevated during oxic diagenesis. This caveat prohibits quantitative interpretations of positive $\delta^{15}N$ values from ancient oxic settings. Nevertheless, these trends still imply that positive δ^{15} N values can be interpreted as evidence of oxic conditions, favoring nitrification of NH₄⁺ to NO₃⁻, either in pore waters or in the water column. Even though it is not possible to use absolute $\delta^{15}N$ values from sedimentary rocks to calculate, for example, the degree of nitrate uptake in the photic zone (e.g. Fig. 5b), it remains valid to use them as a qualitative indicator for the stability of NO₃ in the environment during the time of sediment deposition.

Metamorphism can increase sedimentary nitrogen isotope ratios by preferential volatilization of isotopically light NH₃ or N₂ (Bauersachs et al., 2009; Bebout et al., 1999; Bebout and Fogel, 1992; Boyd and Phillippot, 1998; Haendel et al., 1986; Jia, 2006; Mingram and Bräuer, 2001; Palya et al., 2011). However, the overall effect is variable and not always expressed (Busigny et al., 2003; Plessen et al., 2010; Yui et al., 2009), which prohibits precise corrections. However, the effect appears to be insignificant below greenschist facies (<1‰) and minor within the greenschist facies (1–2‰) (reviewed by Ader et al., 2016; Thomazo and Papineau, 2013). Rocks from upper greenschist to amphibolite facies or above may be metamorphically altered by several permil and are therefore generally avoided in studies aiming to reconstruct biogeochemical nitrogen cycling in deep time.

There is less consensus regarding which nitrogen phase best preserves primary isotopic ratios. As noted above, more than half of the organic nitrogen can migrate into clay minerals during diagenesis. The residual organic-bound nitrogen phase can be analyzed separately by kerogen extraction, i.e. removal of silicate-bound ammonium with hydrofluoric acid (e.g. Godfrey and Falkowski, 2009; Kump et al., 2011; Stüeken et al., 2015b; Stüeken et al., 2015c), and this kerogenphase is sometimes considered to be a more accurate recorder of primary nitrogen isotope ratios (Godfrey and Falkowski, 2009; Kump et al., 2011). However, experimental work suggests that kerogen can equilibrate isotopically with ammonium from exogenous fluids (Schimmelmann and Lis, 2010). Such fluids may be derived from other proximal organic-rich sediments (Svensen et al., 2008). Indeed, Paleoproterozoic sediments with evidence of metasomatic alteration show large offsets of up to 13% between kerogen-bound and silicatebound nitrogen (Godfrey et al., 2013). Bulk rock $\delta^{15}N$ is enriched by +4% compared to unperturbed rocks from the same basin, while kerogen-bound $\delta^{15}N$ is depleted by -7%. Hence metasomatic alteration is overall more pronounced in the kerogen fraction, meaning that kerogen extracts may not necessarily be a high-fidelity proxy for primary compositions. Additional problems can arise from contamination during the extraction process. In some studies, bulk rock C/N ratios of some samples are higher than the C/N ratios of the corresponding kerogen extracts (Godfrey and Falkowski, 2009; Kump et al., 2011), which is physically impossible. In other studies, the reproducibility of δ^{15} N analyses in kerogen extracts is unusually poor with sometimes >10% difference between replicates (Beaumont and Robert, 1999). These issues highlight that additional care must be taken when analyzing and interpreting kerogen-bound nitrogen. Bulk rock δ^{15} N values may therefore be the more accurate proxy if metasomatic alteration can be ruled out. Through uptake into clay minerals (Schroeder and McLain, 1998), bulk rocks can retain some of that nitrogen that was lost from organic matter during diagenesis and metamorphism and may therefore provide a more complete record of the primary biomass. Potential contributions of detrital ammonium need to be taken into account. Detrital ammonium addition may be significant in organic-poor siliciclastic sediments and needs to be addressed on a case-by-case basis (e.g. Ader et al., 2014; Busigny et al., 2013; Stüeken et al., 2015c). It is worth noting that there does not appear to be a significant difference in bulk $\delta^{15}N$ between lithologies (Appendix A), which to first order may further suggest that variable ammonium retention or addition as a function of sample mineralogy does not lead to vast isotopic alteration of bulk rocks. In the following, we will focus on bulk rock δ^{15} N, noting that more work is needed to settle this debate.

4. The geologic record of Earth's nitrogen cycle

There is a growing body of literature about nitrogen isotopes in ancient sedimentary rocks (Fig. 6) that allow us to reconstruct a plausible evolutionary pathway for Earth's biogeochemical nitrogen cycle. This reconstruction gains additional importance since Johnson and Goldblatt (2015) calculated that the continental crust and its sedimentary cover contain roughly half as much nitrogen as the atmosphere

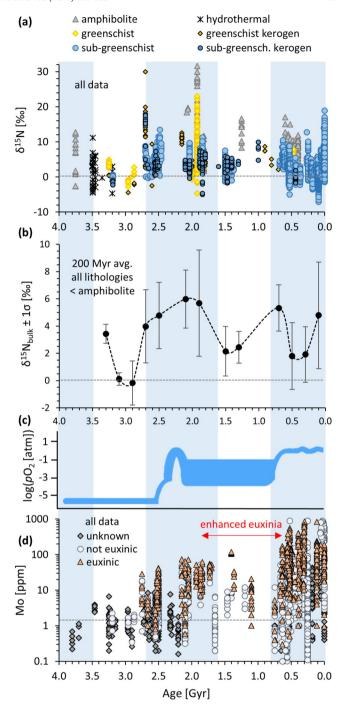


Fig. 6. Secular trends in nitrogen, oxygen and molybdenum. (a) Published nitrogen isotope data (Appendix A), separated by metamorphic grade as specified in the original papers. (b) 200 Myr average of all sub-greenschist and greenschist nitrogen isotope data, $\pm 1\sigma$ for each bin. (c) Current view of atmospheric pO_2 adapted from Lyons et al. (2014). (d) Mo concentrations in marine shales compiled from the literature (Chen et al., 2015; Dahl et al., 2010; Gilleaudeau and Kah, 2013b; Little et al., 2015; Reinhard et al., 2013b, and references therein), sorted by redox state of the overlying water column as specified by the authors. Dashed horizontal line = average upper continental crust for Mo (Rudnick and Gao, 2014), and atmospheric δ^{15} N for nitrogen isotopes. Vertical blue shading marks boundaries between time periods as discussed in the text. (For interpretation of the references to colour in this figure legend, the reader is referred to the web version of this article.)

with 1–2 orders of magnitude higher concentrations than the mantle. This large nitrogen reservoir was most likely created by biologically-mediated draw-down of atmospheric N₂. Interest in this question has

surged with the development of paleobarometric proxies (Kavanagh and Goldblatt, 2015; Kite et al., 2014; Marty et al., 2013; Som et al., 2016; Som et al., 2012) and evidence for a decrease in N₂ pressure from >0.5 bar at 3.5 Gyr to <0.5 bar at 2.7 Gyr (Goldblatt et al., 2009; Marty et al., 2013; Som et al., 2016). A better understanding of biological nitrogen utilization in the past is therefore necessary to more accurately reconstruct atmospheric evolution.

4.1. Hadean and Paleoarchean (~4.6–3.5 Gyr)

There are so far no reported measurements of nitrogen isotope ratios older than ~3.8 Gyr. In rocks between 3.8 Gyr and 3.5 Gyr, negative values down to -4.4% (Figs. 6, 7) have been interpreted as representing hydrothermal NH₄⁺ assimilation by thermophilic microbes (Pinti et al., 2001; Pinti et al., 2009), metasomatic alteration (Li et al., 2014; van Zuilen et al., 2005), or biological N₂ fixation with alternative V or Fe nitrogenases (Zhang et al., 2014). Positive values up to + 12.2% from rocks of similar age are most commonly interpreted as reflecting metamorphic overprinting, which is known to increase $\delta^{15}N$ (Papineau et al., 2005; Thomazo and Papineau, 2013). The entire range of values could in theory also result from biological processes (Table 1). However, many of these samples are metamorphosed to amphibolite facies and/or were collected from hydrothermal veins (Beaumont and Robert, 1999; Pinti et al., 2001; Pinti et al., 2009; Ueno et al., 2004). Secondary alteration can therefore not be ruled out at this stage, prohibiting any firm conclusions about the Paleoarchean nitrogen cycle. Ammonium concentrations up to several hundred ppm in metasedimentary biotite grains at ~3.75 Gyr suggest that biological nitrogen consumption had already evolved at this time (Stüeken, 2016), but so far no particular metabolism can be inferred from these data. Even less is known about the Hadean where no data exist.

4.2. Mesoarchean (3.5-2.8 Gyr)

While $\delta^{15}N$ data from the Paleoarchean are difficult to interpret due to the wide scatter in individual geological units, the Mesoarchean rock record shows more much more tightly clustered datasets (Fig. 7). The global mean from four different marine sections from 3.3 to 2.8 Ga is $+1.1 \pm 1.9\%$ (n = 46) (Stücken et al., 2015b; Yamaguchi, 2002). Most of these data points fall well within the range of Mo-based biological N_2 fixation (-2% to +1%, Zhang et al., 2014), especially if possible metamorphic alteration of rocks at greenschist facies ($+2.2 \pm 1.9\%$, n=26) is taken into account. If correct, this conclusion would imply that alternative nitrogenases, which use Fe (Anf) or V (Vnf) instead of Mo and which cause larger isotopic fractionations up to -8% (Zhang et al., 2014), were either insignificant or had not yet evolved. Preferential Mo utilization would contradict the canonical view that Mesoarchean seawater was rich in ferrous iron but low in molybdenum (Anbar, 2008; Poulton and Canfield, 2011) (Section 5.3). However, molecular phylogenies suggest that Anf and Vnf are in fact more recent inventions, because they are only found in very few organisms that also possess and preferentially produce Nif (Boyd and Peters, 2013; McGlynn et al., 2012). Furthermore, Mo isotope data from 3.0 Gyr iron formations suggest appreciable levels of mobile molybdate ions in seawater (Planavsky et al., 2014a). Sufficient molybdenum concentrations in seawater could have been sustained by either localized oxidative weathering (Crowe et al., 2013; Guy et al., 2012; Planavsky et al., 2014a) or by low-temperature hydrothermal fluids which may contribute ~10% of the Mo flux into the modern ocean (McManus et al., 2002).

As is true for most of Earth's early history, only a few well-preserved rocks are available from the Mesoarchean. It is therefore impossible to know if biological Mo-based N_2 fixation occurred globally, or if other reactions were more important in settings that are not represented in current sample sets. However, the data do at least suggest that the nitrogenase enzyme evolved prior to 3.2 Gyr (Stüeken et al., 2015b).

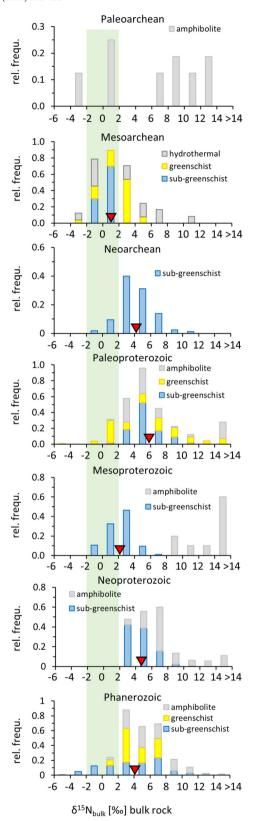


Fig. 7. Histograms of bulk nitrogen isotope data for different time periods. Data include all lithologies and are subdivided by metamorphic grade. Vertical green shaded bar = most common range of Mo-based biological N $_2$ fixation (Table 1). In the presence of high Fe concentrations, or with alternative nitrogenases, fractionations can be more negative. Red triangle = average of sub-greenschist and greenschist samples in each interval. (For interpretation of the references to colour in this figure legend, the reader is referred to the web version of this article.)

Furthermore, the inference of an anaerobic nitrogen cycle at this time is consistent with current views of Archean redox states (Section 2.1).

4.3. Neoarchean (2.8-2.5 Gyr)

The Neoarchean rock record contains the first $\delta^{15}N_{bulk}$ values that are elevated above the N₂-fixation range and are likely primary biologic signals rather than metamorphic or diagenetic overprints (Figs. 6, 7). Around 2.7 Gyr, marine $\delta^{15} N_{bulk}$ values from continental shelf settings rise from a Mesoarchean mean of $+1.1\% \pm 1.9\%$ (Stüeken et al., 2015b; Yamaguchi, 2002) to a Neoarchean mean of $+4.2\% \pm 2.0\%$ (n = 160, Busigny et al., 2013; Garvin et al., 2009; Godfrey and Falkowski, 2009; Stüeken et al., 2015c; Yamaguchi, 2002). Enriched $\delta^{15}N_{bulk}$ values up to +7.5% from the Hamersley Group at 2.5 Gyr are notably transient, i.e. restricted to a proposed temporary increase in surface oxygen levels (Anbar et al., 2007; Garvin et al., 2009), suggesting that nitrogen cycling was dynamic in space and time (Fig. 8b). While values near 0% probably reflect anaerobic nitrogen cycling dominated by Mo-based N₂-fixation, the moderately high values can be interpreted as evidence of an episodic or localized aerobic nitrogen cycle reminiscent of the modern ocean, featuring nitrification, denitrification, and perhaps anammox (Busigny et al., 2013; Garvin et al., 2009; Godfrey and Falkowski, 2009). Models suggest that dissolved oxygen concentrations in marine oxygen oases may have been on the order of 1–10 µM at this time (Olson et al., 2013). This would have been sufficient for aerobic nitrogen metabolisms, which have been observed at <1 μM O₂ levels in modern oxygen minimum zones and cultures (Füssel et al., 2012; Martens-Habbena et al., 2009; Thamdrup et al., 2012). The onset of oxidative weathering of the continents would have raised the flux of Mo and other nutrients to the ocean (Lalonde and Konhauser, 2015; Reinhard et al., 2009; Stüeken et al., 2012) and perhaps facilitated nitrogen fixation as well as denitrification because, like nitrogenase, nitrate reductase is a Mo-containing enzyme (Godfrey and Glass, 2011). On the other hand, the expansion of euxinia in the Neoarchean (Reinhard et al., 2009; Scott et al., 2011) could have drawn down marine Mo levels and limited its bioavailability. The balance of these effects is unknown, and may have fluctuated, perhaps on similar timescales to fluctuations in atmospheric redox states (Izon et al., 2015; Zerkle et al., 2012). As noted above, sample limitation prohibits inferences about global nitrogen cycling, and so it is possible that occurrences of aerobic activity were local phenomena. But regardless of the spatial extent, repeated occurrences of positive $\delta^{15}N$ values coinciding with other indications of temporary oxygenation provide compelling evidence that biological nitrification and denitrification had evolved by ~2.7 Gyr.

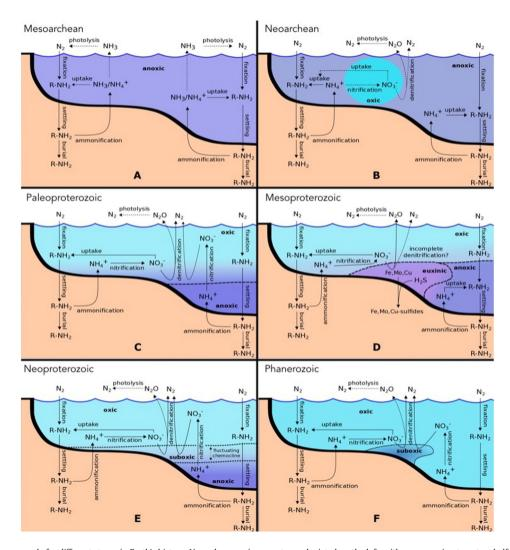


Fig. 8. Sketch of the nitrogen cycle for different stages in Earth's history. Near-shore environments are depicted on the left, with a progression to outer shelf and deep ocean settings. Organic (reduced) nitrogen is depicted as "R-NH₂" and minor/intermittent processes are depicted with dotted arrows. (a) Mesoarchean, 3.2–2.8 Gyr. (b) Neoarchean, 2.8–2.5 Gyr. (c) Paleoproterozoic, 2.5–1.8 Gyr. (d) Mesoproterozoic, 1.8–0.8 Gyr. (e) Neoproterozoic, 0.8–0.5 Gyr. (f) Phanerozoic, 0.5 to modern. To avoid clutter, sedimentary denitrification has been omitted. Today, this process accounts for ~70% of the total denitrification flux as calculated by isotopic mass balance (Sigman et al., 2009), and it is implied here wherever water-column denitrification is depicted. The relative contributions of water-column and sedimentary denitrification may have varied in the past.

The Neoarchean may have marked the first time in Earth's history when the biosphere promoted a significant flux of N_2 back into the atmosphere through coupled nitrification and denitrification. Until the Neoarchean, only minor amounts of nitrogen may have been returned to the atmosphere by dissociation of dissolved NH_4^+ to volatile NH_3 , but this flux would have been small if NH_4^+ concentrations were low (Section 5.4). It has been hypothesized that the onset of nitrification/denitrification could thus have created a deficit of fixed nitrogen in the water column by converting dissolved and organic-bound NH_4^+ to N_2 (Fennel et al., 2005). This deficit may in turn have enhanced biological N_2 -fixation rates. However, given the possible patchiness of these processes in the Neoarchean, the overall effect may have been relatively minor until the Paleoproterozoic.

4.4. Paleoproterozoic (2.5-1.6 Gyr)

Compared to the relatively abundant nitrogen data from the preceding Neoarchean and the following Mesoproterozoic, data from the Paleoproterozoic are rather scarce. This is unfortunate, because this time interval potentially has the most interesting nitrogen isotope record of all as major changes in the Earth's redox state apparently occurred then, Firstly, the "Great Oxidation Event" when the atmosphere became permanently oxygenated at levels above 10⁻⁵ times present atmospheric levels occurred early in the era around 2.4-2.3 Gyr (Bekker et al., 2004). This presumably meant that the surface ocean also became permanently oxygenated, potentially allowing an aerobic nitrogen cycle to prevail globally (Fig. 8c). This may have been further exacerbated during the proposed "oxygen overshoot" at 2.3-2.05 Gyr (Bekker and Holland, 2012). Furthermore, the expansion of euxinia and the initiation of the "Boring Billion" years of purported biogeochemical stasis around 1.85 Gyr, when atmospheric oxygen levels evidently dropped to levels insufficient to maintain more than a few mM of sulfate in the ocean (Luo et al., 2014b), may have resulted in a range of biogeochemical feedbacks between metal supply and nitrogen availability and speciation. However, the available data are only sufficient for providing hints as to whether these predicted effects on nitrogen cycling actually occurred.

The only Paleoproterozoic nitrogen isotopic data prior to the ~2.35 Gyr Great Oxidation Event come from the 2.48-2.46 Gyr Brockman banded iron formation of Australia (Busigny et al., 2013). These range from +0.4 to +13.4%, though almost all are between +4 and +10%. These consistently heavy values were explained as representing either i) a fully anoxic nitrogen cycle with partial assimilation of ammonium, ii) largely anoxic with partial nitrification in oxygen oases or by photoferrotrophic Fe³⁺, followed by complete denitrification, or iii) an aerobic nitrogen cycle with fractionation controlled by partial denitrification, as today (Busigny et al., 2013). The first alternative requires a complementary reservoir of isotopically light nitrogen, which has so far not been found. Although this option cannot be fully ruled out with the limited number of data points, there are so far no signs in its favor. The second pathway occurs now in non-marine settings but could plausibly have operated in a stratified pre-oxygenation ocean. However, it produces a wide range of heavy fractionations unlike the consistently moderate values observed in the Brockman, and it creates an isotopic imbalance in the ocean if it occurs on a global scale (Section 3.1). Thus the third option of aerobic nitrogen cycling, already known to operate in the Neoarchean, seems most likely — noting that sample limitation from a wider range of environments precludes greater certainty. If correct, then persistent aerobic cycling commenced shortly before the Great Oxygenation Event.

After atmospheric oxygenation, the hypothesized "oxygen overshoot" during the Lomagundi–Jatuli carbon isotope excursions between 2.22 and 2.06 Gyr (Bekker and Holland, 2012) should have greatly increased the availability of nitrate and could have enhanced denitrification rates leading to heavier $\delta^{15} N$ in sediments. Data from the 2.2–2.1 Gyr Ashanti Belt of Ghana (Jia and Kerrich, 2004) support these conjectures, as all samples fall between the notably heavy values of +9 to

 $+\,13\%$. Corroborating $\delta^{15}N_{bulk}$ data come from the 2.09–1.98 Gyr upper Zaonega Formation in the Fennoscandian Shield (Kump et al., 2011) which also reach $+\,7$ to $+\,10\%$. These values are as heavy as or heavier than most parts of the modern ocean and are thus also supportive of oxidizing conditions with abundant nitrate in surface waters and vigorous denitrification below in a strong chemocline. This conclusion is further supported by elevated iodate abundances in carbonates of similar age (Hardisty et al., 2014). Iodate has a similar redox potential as nitrate, and so if iodate was thermodynamically stable in surface waters, it is plausible that nitrate was stable as well.

Following the "oxygen overshoot", phosphoritic shales in the ~2.0 Gyr Aravalli Group, India show a very wide range of $\delta^{15}N_{bulk}$ from -5 to +27% whereas non-phosphatic shales have a narrower range from +5 to +12% (Papineau et al., 2013; Papineau et al., 2009). These generally positive values have been interpreted as reflecting vigorous denitrification under conditions of high productivity nourished by abundant but variable phosphorus levels but with a chemocline above anoxic bottom waters at differing depths. However, the negative values under phosphoritic conditions may result from nitrogen becoming limiting under phosphorus excess, prompting nitrogen fixation to dominate the nitrogen cycle. The extremely heavy values in some phosphoritic samples have been attributed to anaerobic decomposition of organic matter already isotopically heavy and then subsequent assimilation of the liberated ammonium, imparting further enrichment in the heavy isotope in the incorporating biomass (Papineau et al., 2009). If correct, this would be the so far only known site in the Precambrian where dissolved NH₄⁺ levels were high enough to result in an isotopic fractionation during assimilation. It is unknown if this would have been a local or global feature at this time.

The onset of widespread euxinic (sulfidic) conditions in the late Paleoproterozoic was marked by further changes in nitrogen cycling. In the 1.88–1.85 Gyr Gunflint and Biwabik Iron Formations of North America, where bottom waters were ferruginous and deposition was exclusively on the outer shelf, variable $\delta^{15}N$ values range from +2 to +9% (Godfrey et al., 2013). The overlying 1.85–1.83 Gyr Rove and Virginia Formations, where nearer-shore bottom water was euxinic, have heavier $\delta^{15}N_{\rm org}$ values (+5 to +9%) by an average of +1.5% than deeper ferruginous facies (Godfrey et al., 2013). These spatial patterns have been interpreted as representing denitrification of abundant nitrate onshore and a relatively higher contribution of N_2 fixation offshore (Godfrey et al., 2013). Although such a trend has so far only been reported from one basin of late Paleoproterozoic age, it may foreshadow the stronger cross-basinal isotopic gradients evident in the Mesoproterozoic.

4.5. Mesoproterozoic (1.6–0.8 Gyr)

Throughout the Mesoproterozoic, a return to ocean stratification and widespread euxinia may have controlled the nitrogen cycle (Anbar and Knoll, 2002). Canfield (1998) first proposed that from ~1.8 Gyr onwards, mildly oxygenated surface waters overlay a euxinic deep ocean, and that widespread microbial sulfate reduction to sulfide curtailed the deposition of iron oxides on marine shelves. Over the past decade, numerous isotopic and trace metal geochemical data have refined this hypothesis. The newly emerging view is one of a ferruginous deep ocean, euxinic continental margins and oxic surface waters (Planavsky et al., 2011; Shen et al., 2003) with significant spatial and temporal heterogeneity (Gilleaudeau and Kah, 2015; Sperling et al., 2014). Carbon isotopes further suggest that near-shore waters were dominated by aerobic metabolisms, while anaerobic processes became more important with depth (Luo et al., 2014a), especially in restricted epicontinental basins (Gilleaudeau and Kah, 2013a). Existing records of nitrogen isotopes suggest that nitrogen speciation and bioavailability may have mirrored these patterns. The Mesoproterozoic Belt basin (~1.5 Gyr) shows a facies-dependent trend in $\delta^{15}N_{bulk}$ from ~0% on average in deep water facies to +3.7% in peritidal facies (Stüeken, 2013).

This distinct onshore-offshore trend was interpreted to reflect a gradient from aerobic conditions with bioavailable nitrate along oxic basin margins to anaerobic, N₂-fixation dominated regimes in anoxic waters offshore where nitrate was limiting (Fig. 8d). Any nitrate that was produced offshore was likely re-reduced rapidly and quantitatively such that it did not leave a geochemical signature. Transects of the Roper and Bangemall basins of similar age show comparable gradients on the order of ~1.5% in the same direction (Koehler et al., in review). An important difference between these basins is that while offshore samples from the Belt basin have $\delta^{15} N_{bulk}$ values that consistently fall within the range of nitrogen fixation, some offshore samples from the Roper and Bangemall basins are slightly enriched relative to fractionations solely caused by fixation, suggesting a small degree of available nitrate and partial denitrification. This difference may be linked to basin geometry and the degree of restriction (Koehler et al., in review). However, all three basins show a peak in $\delta^{15}N_{bulk}$ values (and hence evidence of nitrate availability) in near-shore depositional facies and a minimum in offshore facies. Furthermore, there is no evidence of Fe- or V-based biological N₂ fixation in the form of light δ^{15} N values (-6% to -8%, Table 1), suggesting that Mo was bioavailable despite low concentrations in mid-Proterozoic seawater (Section 5.3). Of course, three basins cannot capture all heterogeneity in the global ocean at this time, but based on existing data it appears that the Mesoproterozoic ocean may have been much more nitrate-depleted than its Paleo- and Neoproterozoic counterparts. Both atmospheric O₂ and dissolved SO_4^{2-} may have dropped after the Paleoproterozoic (Luo et al., 2014b; Planavsky et al., 2014b), and so a concurrent decline in NO₃ levels makes intuitive sense.

4.6. Neoproterozoic (1.0-0.5 Gyr)

Investigations of nitrogen isotopes in the Neoproterozoic are relatively scarce, but existing records suggest that in the late Neoproterozoic (~750-550 Myr) nitrogen cycling looked much like it does today (Ader et al., 2014) (Fig. 8e). The distributions of nitrogen isotopes in these sedimentary successions analyzed to date converge on a mode of $\sim +4\%$, similar to the modern mode of $\sim +5\%$ (Tesdal et al., 2013), and basinal gradients have so far not been documented (Ader et al., 2014). A negative $\delta^{15}N$ excursion during the Shuram carbon isotope excursion is an exception (Kikumoto et al., 2014). The most parsimonious explanation for this similarity to the modern ocean is that - as today - NO₃ persisted throughout large parts of the water column and was reduced to N₂ via water column denitrification in local oxygen minimum zones, leaving a positive isotopic signature in residual NO₃ and resulting biomass. This interpretation implies expansion of oxygenated water masses in the Neoproterozoic. Although various paleoredox proxies indeed point to an increase in atmospheric and oceanic oxygen between ~800 and ~550 Ma (Canfield et al., 2007; Fike et al., 2006; Johnston et al., 2012; Kendall et al., 2015b; Planavsky et al., 2014b; Sahoo et al., 2012), others suggest anoxic conditions in roughly coeval strata (Canfield et al., 2008; Johnston et al., 2013; Schröder and Grotzinger, 2007; Sperling et al., 2015). Hence like the Neoarchean and Mesoproterozoic, the Neoproterozoic may have been a time of dynamic spatial and temporal redox fluctuations where NO₃ was not abundant globally at all times. Future studies may reveal more heterogeneity in nitrogen isotopic data than is currently known.

The temporal correlation between oxygenation, a succession of low-latitude glaciations (Hoffman et al., 1998), and the rise of architecturally complex life (Marshall, 2006; Narbonne, 2005) invites many hypotheses proposing cause-and-effect relationships between these events (Butterfield, 2009; Lenton et al., 2014; Sperling et al., 2013), but so far no single compelling story exists. A high-resolution record of nitrogen isotope ratios across Neoproterozoic glaciations is lacking, and so possible linkages between these events and the evolution of the nitrogen cycle are unknown. But if oxic conditions generally expanded during the Neoproterozoic, and if the chemocline receded to deeper waters,

then this may mean that the marine nitrogen cycle became balanced (i.e. the major fluxes – nitrogen fixation and denitrification – were of roughly the same magnitude). Nitrate or trace metal limitation of denitrification would have been lifted or weakened by the increase in atmospheric and oceanic oxygen.

4.7. Phanerozoic (since ~0.5 Gyr)

A recent compilation of $\delta^{15}N$ data through the Phanerozoic revealed a surprisingly dynamic picture with values near 0% and evidence of basinal stratification (Cremonese et al., 2014; Wang et al., 2013) in the early Paleozoic, a rise to values >+2% with a maximum of +8% from the early Carboniferous to the end of the Permian, a return to low values around 0% during most of the Mesozoic, and finally positive values around +4% from the late Cretaceous onwards (Algeo et al., 2014). These long-term Phanerozoic nitrogen isotope trends are usually ascribed to climatic rather than redox fluctuations (Algeo et al., 2014; Altabet, 2007). According to this model, lower isotopic values (-2%to +2%) occurred in greenhouse climates when sea-level was higher, such that the dominant locus of denitrification was ocean sediments rather than the water column. The net fractionation of denitrification would thus have been negligible and seawater nitrate would have had a composition around 0% (Algeo et al., 2014) (Fig. 5b). This hypothesis is supported by the canonical view that the final step in the oxygenation of Earth's surface occurred in the Neoproterozoic (Section 2.1) and that therefore the Phanerozoic ocean was fully oxygenated with only brief interruptions during anoxic events that favored a temporary return to anaerobic nitrogen cycling (e.g. Junium and Arthur, 2007; Ohkouchi et al., 2006; Rau et al., 1987; Schoepfer et al., 2012; Sephton et al., 2002). However, it is possible that the redox state of the ocean was not stable in the early Phanerozoic, and this may have significantly affected nitrogen cycling. A recent statistical investigation of redox proxy data suggests that oxygenation may have been protracted across the Neoproterozoic-Phanerozoic boundary, and atmospheric/oceanic oxygen levels may have remained significantly lower than modern values until as late as the Devonian (Sperling et al., 2015). If this were the case, then heterogeneous ocean redox states could still have dictated nitrogen speciation and cycling during the Paleozoic. With this possibility remaining open, more detailed basinal analyses of Paleozoic nitrogen isotopes (e.g. LaPorte et al., 2009; Luo et al., 2015) are required to parse out the differential influence of sea-level- and redox-driven variations in Phanerozoic nitrogen cycling.

Over the last 70 million years nitrogen isotope values in marine sediments have been relatively stable ($+3.8\pm1.9\%$, Algeo et al., 2014), apart from short-term perturbations after the last glacial maximum in the Pleistocene (Altabet, 2007). These may have been caused by a large input of nitrogen from land during the continental glaciation (McElroy, 1983) and the oceans may still be recovering from this process (Christensen et al., 1987).

5. Revisiting major themes in Precambrian nitrogen cycling

The emerging picture of the evolution of Earth's biogeochemical nitrogen cycle allows us to revisit key questions about biological innovations and ocean chemistry.

5.1. Was there a significant source of abiotically fixed nitrogen?

While biological N_2 fixation is by far the major source of nitrogen to the biosphere today (e.g. Ward, 2012), it is conceivable that abiotic sources were significant earlier in Earth's history, especially prior to the origin of the nitrogenase enzyme.

As shown in Table 2, the highest proposed abiotic flux of fixed nitrogen is N_2 reduction on TiO_2 . However, this flux may be grossly overestimated, because (a) it assumes widespread deserts with abundant TiO_2 as today, and (b) most NH_3 that was produced was probably

Table 2
Estimates of abiotic N₂ fixation rates compiled from the literature. Values are given in mol N per year. NO_x species can undergo further reduction to NH₄⁺ under hydrothermal conditions (e.g. Brandes et al., 1998) and are therefore also relevant as a source of organic ammonium. Cat = solid mineral catalyst. References: 1. Smirnov et al. (2008), 2. Chyba and Sagan (1992), 3. Kasting (1990), 4. Mather et al. (2004), 5. Nna-Mvondo et al. (2005), 6. Navarro-González et al. (1998), 7. Navarro-González et al. (2001), 8. Kasting and Walker (1981) 9. Tian et al. (2011) and Zahnle (1986), 10. Schoonen and Xu (2001), 11. Brandes et al. (1998), 12. Henderson-Sellers and Schwartz (1980). 13. Canfield et al. (2010).

Mechanism	Reactants	Product	Min.	Avg	Max.	Ref.
Impact delivery		Reduced N	$1 \cdot 10^{3}$		1 · 10 ⁵	1
Interplanetary dust		Reduced N		$7.1 \cdot 10^{8}$		2
Post-impact plume	$N_2 + CO_2$	NO_x		$1.6 \cdot 10^{12}$		3
Volcanic eruptions	$N_2 + CO_2$	HNO ₃	10 ⁹		10 ¹¹	4
Coronal discharge	$N_2 + CO_2$	NO_x		$7.1 \cdot 10^{7}$		5
Volcanic lightning	$N_2 + CO_2$	NO_x		$1.7 \cdot 10^{10}$		6
Thunder-storm lightning ^a	$N_2 + CO_2$	NO_x	$1.9 \cdot 10^{8}$		$2.1 \cdot 10^{10}$	7
Lightning	$N_2 + CO_2$	NO_x		$2.9 \cdot 10^{10}$		8
UV photolysis ^b	$N + CH_3$	HCN	$2.7 \cdot 10^{9}$		$2.7 \cdot 10^{12}$	9
Hydrothermal reduction	$N_2 + HS - (FeS_x cat.)$	NH_4^+			$8.5 \cdot 10^{7}$	10
Hydrothermal reduction	$N_2 + Fe^0$, Fe_3O_4 (cat.)	NH ₄ ⁺	$1 \cdot 10^{9}$		$1 \cdot 10^{11}$	11
Hydrothermal reduction ^c	$N_2 + Fe^0 Ni^0$ (cat.)	NH ₄ ⁺	$1 \cdot 10^{9}$		$1 \cdot 10^{12}$	1
Photochemical reduction ^d	$N_2 + H_2O$ (TiO ₂ cat.)	NH ₃	$4.9 \cdot 10^{11}$		$4.9 \cdot 10^{12}$	12
Modern N ₂ fixation	N_2 + nitrogenase	Org. NH ₄ ⁺		10 ¹³		13

- ^a Production rate increases with CO₂ but low CO₂ levels may be more realistic (e.g. Kasting and Siefert, 2001).
- b The minimum rate applies at low atmospheric CH₄ levels and before the onset of widespread biological methanogenesis.
- c Assumes regeneration of FeNi alloy catalysts at high rates equivalent to water flux through ocean crust, but tectonic regeneration is likely rate-limiting.
- d Produced NH₃ may be rapidly destroyed by photolysis (e.g. Kuhn and Atreya, 1979). Furthermore, assumes extensive deserts, which may not be realistic on the early Earth.

rapidly photolyzed back to N₂ (cf. Kuhn and Atreya, 1979). In the absence of this TiO₂ catalysis mechanism, N₂ oxidation to NO_x species in post-impact plumes becomes the major source (~10¹² mol/yr) (Kasting, 1990), which, however, could have been insignificant over stretches of many millions of years when no impacts occurred and it would have declined rapidly after ~3.8 Gyr (Kasting, 1990). Hydrothermal reduction of N_2 to NH_4^+ could have generated 10^9 – 10^{12} mol/yr of fixed nitrogen, according to some scaled laboratory estimates (Smirnov et al., 2008); however, those calculations assume an arbitrary reaction yield and an unlimited supply of the FeNi alloy that acts as a reductant or catalyst. Furthermore, modern hydrothermal fluids that do not assimilate nitrogen from organic-rich sediments are noticeably NH₄⁺-poor (<0.01 mM, Lilley et al., 1993; von Damm, 1990). Assuming a modern hydrothermal water flux of $0.5-6 \cdot 10^{13}$ kg/vr (Elderfield and Schultz, 1996; Emerson and Hedges, 2008), these low concentrations indicate an NH₄⁺ flux of $\sim 10^8 - 10^9$ mol/yr or less, despite the fact that the modern ocean is rich in nitrate. Nitrate can also be reduced to NH₄⁺ (Brandes et al., 1998) and should thus raise the total NH₄⁺ flux. Hence even if hydrothermal activity was ten times more vigorous in the earlier Precambrian, estimates of more than 109 mol/yr seem implausible.

Thus the major continuous sources (i.e. excluding impacts) of fixed nitrogen would have been lightning and volcanic eruptions, and a realistic steady-state abiotic production flux would probably have been on the order of 10¹⁰-10¹¹ mol N/yr. Rates of up to 10¹² mol N/yr may have been achieved under high pCH₄ (1000 ppmv) and <1% pCO₂ favoring the production of HCN later in the Archean (Tian et al., 2011; Zahnle, 1986), but pCH₄ would probably have been low in the Hadean under prebiotic conditions prior to the origin of methanogenic microbes, lowering this flux to 10^9 mol N/yr. Lightning and volcanism both generate NO_x species which could have been reduced abiotically into the more bioavailable NH₄⁺ in hydrothermal vents, catalyzed by sulfide minerals or native metals (Brandes et al., 1998; Singireddy et al., 2012; Smirnov et al., 2008; Summers and Chang, 1993), provided that the reduction did not stop at N_2 (Section 2.3). Reduction of NO_x to N_2 may have greatly diminished the abiotic supply of fixed nitrogen to prebiotic reactions and the earliest biosphere.

Today the marine biosphere fixes around 10¹³ mol N/yr (e.g. Ward, 2012). Whether or not abiotic nitrogen sources were sufficient in the Precambrian would have depended on relative rates of primary productivity. Prior to the evolution of oxygenic photosynthesis, productivity may have been >10 times smaller than today, but once oxygenic

photosynthesis evolved, it may have only been 5–10 times lower than modern levels throughout the Precambrian (Canfield et al., 2010; Canfield et al., 2006). The presumed constancy of organic carbon burial since at least 3.5 Gyr (Krissansen-Totton et al., 2015) perhaps further supports a continuously high nitrogen demand similar to the modern, exceeding plausible abiotic fluxes. A significant abiotic nitrogen source is further inconsistent with the isotopic record. Although isotopic fractionations imparted by abiotic N₂ fixation mechanisms are not well known, laboratory and field measurements suggest that they span over 5-25% and perhaps more (Kuga et al., 2014; Moore, 1977). In particular HCN - the potentially largest source under high pCH₄ and low pCO₂ – may have been fractionated by tens to hundreds of permil relative to N₂ (Kuga et al., 2014; Liang et al., 2007). Where NO_x was produced, additional fractionations would likely have occurred during biotic or abiotic NO_x reduction to N₂ or NH₄⁺. The Archean isotope record from 3.5 Gyr onwards does not show evidence of such large fractionations and is therefore unsupportive of a significant abiotic source of fixed nitrogen. This inference may be a further indication of an ancient origin of biological N2 fixation.

5.2. Was there an Archean 'nitrogen crisis'?

It has previously been proposed that a diminishing supply of abiotically fixed nitrogen resulted in a 'nitrogen crisis' in the Neoarchean and triggered the invention of the nitrogenase enzyme (Navarro-Gonzalez et al., 2001). It has further been suggested (Boyd et al., 2011b) that the first nitrogenase enzymes responsible for nitrogen fixation in the early biosphere were "proto-nitrogenases" ancestral to the current forms and thus not as specific or efficient at reducing unreactive N_2 to bioavailable N_3 . Based on inferred phylogenetic relationships between nitrogenase and bacteriochlorophylls, the timing of the takeover from proto-nitrogenase by modern Mo-nitrogenase has been estimated as occurring around 1.5–2.2 Gyr (Boyd et al., 2011a).

However, without effective biological nitrogen fixation, the potential volume of biomass should have been restricted, thus restraining opportunities for evolutionary experimentation and diversification due to the fewer number of evolving lineages in a small biota. This may be at odds with evidence for high metabolic diversity by 3.5 Gyr (Buick, 2007b). Furthermore, based on the consistent pattern and tight distribution of nitrogen isotope fractionation around a $\delta^{15} N_{\rm bulk}$ value of 0% \pm 1.5% from 3.2 Gyr to 2.5 Gyr (except during temporary oxygenation events) in rocks with high post-metamorphic organic carbon levels of ~5%

(Garvin et al., 2009; Stüeken et al., 2015b), it appears that a highly efficient and isotopically specific nitrogen-fixing metabolic pathway was already operative. This implies that an enzyme with the capabilities of and very similar to modern Mo-nitrogenase with an iron-molybdenum cofactor at its active site was involved as early as 3.2 Gyr. This proposition is not incompatible with the idea of an ancestral nitrogenase lacking FeMo-co preceding Mo-nitrogenase; it is just incompatible with the timing of the transition. We note that the time constraints used to calculate when this transition occurred (Boyd et al., 2011a) are extremely conservative, in particular the placement of oxygenic photosynthesis at 2.5 Gyr. As there is now abundant evidence for the evolution of oxygenic photosynthesis well before this late date, perhaps even as early as 3.8 Gyr (Buick, 2008; Rosing and Frei, 2004), a revised calculation should yield molecular clock ages more compatible with the isotopic data. Secondly, increasing evidence for an origin of the nitrogenase enzyme in thermophilic methanogenic Archaea - perhaps the most ancient microbial clade on Earth - (Boyd et al., 2011a; Mehta and Baross, 2006; Nishizawa et al., 2014; Raymond et al., 2004) may suggest that nitrogenase is ancient and predates the radiation of cyanobacteria. If so, then abiotic nitrogen sources alone may already have been biolimiting long before the possible evidence of cyanobacterial activity at 3.8 Gyr (Kasting and Siefert, 2001).

5.3. Was molybdenum a limiting constituent in nitrogen metabolisms?

Molybdenum is an important constituent of nitrogenase and nitrate reductase (Fig. 1, Godfrey and Glass, 2011). Even though Mo isotopes indicate that some dissolved Mo was present in seawater back to 3.0 Gyr, possibly sourced from mild oxidative weathering or hydrothermal inputs (McManus et al., 2002; Planavsky et al., 2014a), dissolved Mo concentrations in the Precambrian ocean may have been as low as 1–10 nM compared to 100 nM today (Anbar, 2008; Reinhard et al., 2013b; Scott et al., 2008). This raises the question of whether one or both of these enzymes were Mo-limited during early evolution (Anbar and Knoll, 2002).

Regarding assimilatory nitrate reductase, culturing experiments suggest that the cyanobacterial version of this enzyme functions normally with as little as 0.5 nM Mo (Glass et al., 2009). Hence this metabolism may not have been affected by Mo shortage. However, eukaryotic nitrate reductases appear to be more sensitive, as shown in one experiment where their activity could be stimulated by raising Mo concentrations from <2 nM to 50 nM (Axler et al., 1980). It is thus conceivable that eukaryotes were outcompeted for nitrate in Mo-depleted oceans in the Precambrian (Anbar and Knoll, 2002). Hence, even though there is evidence of nitrate availability from the Neoarchean onwards (Section 4.3), this does not necessarily imply that eukaryotes would have been ecologically significant. The minimum Mo requirements of dissimilatory nitrate reductases have to our knowledge not been studied.

With regards to nitrogen fixation, the situation is much more ambiguous. Under experimental conditions with cultures of modern cyanobacteria, N2-fixation rates decline significantly if Mo drops below 5–10 nM, depending on the organism used (Glass et al., 2010; Zerkle et al., 2006). Fixation rates are still measurable but 80% suppressed with 1-5 nM Mo (Zerkle et al., 2006). These thresholds coincide with the 1-10 nM range of Mo that has most recently been proposed for the mid-Proterozoic ocean (Reinhard et al., 2013b), making Molimitation conceivable. This interpretation has even stimulated the hypothesis that planktonic cyanobacteria, i.e. the major diazotrophs in the modern ocean, did not evolve until the Neoproterozoic rise of Mo to near modern levels (Sánchez-Baracaldo et al., 2014) (Fig. 6). If so, then the earlier marine biosphere would have been severely nitrogenlimited. On the other hand, we see nitrogen isotopic evidence for Mobased nitrogen fixation in marine shales dating back to the Meoarchean (Stüeken et al., 2015b). From 3.2 Gyr onwards, δ^{15} N values around 0% are common in sampled anoxic environments throughout the rest of the Archean and much of the Proterozoic (Sections 4.2, 4.3, 4.5). There is so far no isotopic evidence of Fe- or V-based nitrogenase (δ^{15} N < -6%, Table 1) at any time in the Precambrian. So, it is possible that Mo scarcity affected the overall rate of N₂ fixation, but it did evidently not inhibit the expression of the nitrogenase enzyme.

We see two possible solutions to this conundrum. First, the cultures of modern cyanobacteria used in experiments may not be representative of their Precambrian counterparts. Ancient microbes, in particular anaerobes, may have been better adapted to low Mo concentrations than modern ones. Second, Mo could have been made more bioavailable in Precambrian seawater if it was organically complexed by molybdophores or molybdate-binding siderophores, which are known to be excreted by some diazotrophs (Bellenger et al., 2008; Duhme et al., 1996; Liermann et al., 2005). The evolutionary history of molybdophores is unknown, but they could have facilitated Mo weathering (Liermann et al., 2005) as well as uptake from the water column (Duhme et al., 1996). In addition, organisms may have expressed enzymatic adaptations to facilitate Mo uptake and storage in their cells (Glass et al., 2013).

5.4. Was the Precambrian Ocean rich in NH_4^+ ?

It is often assumed that anoxic Precambrian oceans would have been rich in NH₄⁺ (Beaumont and Robert, 1999; Falkowski and Godfrey, 2008), perhaps similar to the modern Black Sea (100 µM, Brewer and Murray, 1973), but this hypothesis has so far not been verified. In a completely anoxic world with negligible amounts of sulfate and oxygen, as presumably in the earlier Archean or in the ferruginous deep ocean of the Mesoproterozoic (Planavsky et al., 2011; Poulton and Canfield, 2011), the major mode of nitrogen acquisition would likely have been biological N2 fixation, with minor contributions of fixed nitrogen from lightning or volcanism (see above). NH₄ would have been released from degrading biomass by passive ammonification and during heterotrophic methanogenesis or fermentation, but these fluxes may have been relatively low, especially if degradation occurred in sediments where NH₄⁺ could be trapped by clay minerals. Hence in ferruginous basins the dissolved marine NH₄⁺ reservoir may have been fairly small.

With the influx of substantial sulfate from the Neoarchean onwards (Stüeken et al., 2012), some organic matter would have been respired by microbial sulfate reduction. As noted above, sulfate is not a strong

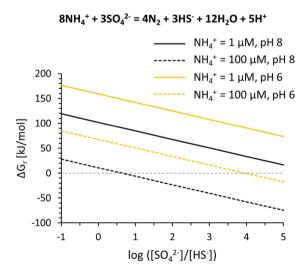


Fig. 9. Thermodynamic feasibility of sulfate-driven ammonium oxidation to N_2 . Calculations were made with thermodynamic data from Stumm and Morgan (1996). The free energy of the reaction (ΔG_r) is a function of NH_4^+ concentrations (10^{-4} M in dashed, 10^{-6} M solid), pH (6 orange, 8 black), and the ratio of SO_4^{2-} to HS^- on the x-axis. Reactions are thermodynamically feasible if $\Delta G_r < 0$.

enough oxidizer to convert NH_4^+ into NO_2^- or NO_3^- , but it can generate N_2 via the following reaction:

$$8NH_4^+ + 3SO_4^2 - \rightarrow 4N_2 + 3HS^- + 12H_2O + 5H^+$$
 (4)

This reaction is thermodynamically feasible if NH₄⁺ concentrations and SO_4^{2-}/HS^{-} ratios are high, and it is favored with increasing pH (Fig. 9). It is conceivable that close to the chemocline these conditions were met, releasing N_2 back into the atmosphere. However, as SO_4^{2-} became depleted with depth, as in modern euxinic basins (reviewed by Algeo and Lyons, 2006), the reaction would probably have become unfavorable. While some organic carbon may still have been converted to CO₂ under those conditions, the organic-bound ammonium would likely have accumulated in the water column, as in the Black Sea. In other words, an ecosystem dominated by sulfate reduction, for instance along continental margins in the late Archean and mid-Proterozoic when euxinia was more widespread (Arnold et al., 2004; Kendall et al., 2009; Kendall et al., 2011; Partin et al., 2015; Poulton et al., 2004; Reinhard et al., 2009; Scott et al., 2011; Sperling et al., 2015), may have favored high NH₄⁺ concentrations in deep water. Large quantities of dissolved NH₄⁺ may thus have been a rather localized phenomenon, restricted to euxinic environments.

There are additional arguments in support of relatively low NH₄⁺ concentrations in most of the Precambrian deep ocean. First, upwelling of a large NH₄⁺ reservoir should have led to non-quantitative NH₄⁺ assimilation and associated large isotopic fractionations (Table 1). However, apart from one Paleoproterozoic $\delta^{15}N$ dataset that has been explained by that mechanism (Papineau et al., 2009), there is so far no evidence of partial NH₄⁺ assimilation and hence for a large deep marine NH₄⁺ reservoir. This observation may suggest that NH₄⁺ concentrations were similar to or lower than modern marine NO_3^- levels (~30 μ M), which are assimilated quantitatively in most environments except at high latitudes (Altabet and Francois, 1994; Somes et al., 2010). The Black Sea with its 100 μM of NH₄⁺ is an imperfect analogue, because upwelling is weak and so this NH₄⁺ is not readily bioavailable to organisms at the surface (Özsoy and Ünlüata, 1997). Second, nitrogen fixation is an energetically costly metabolism, requiring 16 ATP molecules per N₂ molecule (e.g. Hoffman et al., 2014). If NH₄ had built up to high concentrations and was transported to the photic zone, then biological N2 fixation would presumably have slowed down until the NH₄⁺ reservoir had returned to lower levels, especially if low concentrations of Mo limited the rate of biological N_2 fixation (Section 5.3). Thus there is so far no evidence and no a priori reason to expect a large NH₄⁺ reservoir exceeding modern NO₃ levels in most of the Precambrian deep ocean.

5.5. Could nitrous oxide have been a significant greenhouse gas in the Proterozoic?

Nitrous oxide (N₂O) is a potent greenhouse gas that can have a significant warming effect, depending on partial pressures of carbon dioxide (CO₂) or methane (CH₄) (Byrne and Goldblatt, 2014). N₂O primarily enters the atmosphere via "leakage" in the biological nitrification and denitrification pathways as a metabolic byproduct that escapes reduction to N₂. On the modern Earth, this comprises a small portion of the overall denitrification flux, but there is reason to believe that the biological N₂O flux has varied along with the evolution of the nitrogen cycle through the Precambrian. The final step in the denitrification pathway - reduction of N₂O to N₂ - is only known to be catalyzed by the N2OR enzyme, which is a multi-copper protein containing 12 Cu atoms per dimer (Glass and Orphan, 2012; Haltia et al., 2003). Similar to Mo and many other transition metals, Cu is rapidly scavenged from the water column in the presence of hydrogen sulfide. Modeling of mid-Proterozoic ocean euxinia predicts that Cu should be the most strongly sequestered trace metal (Saito et al., 2003), which would render Cu essentially unavailable for microbial nitrogen transformations. Prior to the radiation of nitrification and denitrification in the Neoarchean (Section 4.3), there would probably not have been any significant N_2O flux from the ocean to the atmosphere. However, from the Paleoproterozoic onwards, when we see persistent evidence of aerobic nitrogen cycling (Section 4.4), there may have been significant production of N_2O in suboxic waters, if Cu-limitation inhibited efficient N_2O reduction to N_2 .

This has led to the hypothesis that especially in the Mesoproterozoic, when both aerobic nitrogen cycling and euxinia have been documented (Section 4.5), N_2O may have been a significant greenhouse gas (Buick, 2007a). This idea is supported by experimental evidence showing that cultures of denitrifying bacteria indeed accumulate N_2O at Cu concentrations < ~3 nM (Granger and Ward, 2003). According to some models, the resulting Mesoproterozoic N_2O flux to the atmosphere could have been as high as 20 times the modern flux (Buick, 2007a; Roberson et al., 2011).

However, given new atmospheric oxygen constraints, this flux may have been insufficient to achieve N₂O mixing ratios greater than a few ppbv. The accumulation of N₂O in the atmosphere depends on the rate of photolytic destruction in the stratosphere, which on the early Earth would have been much higher than in today's ozone-shielded atmosphere. Therefore the ability of N₂O to act as a significant greenhouse gas depends critically on the level of atmospheric oxygen (in addition to CO₂ and CH₄, Byrne and Goldblatt, 2014). At pO₂ levels higher than 0.1 PAL, nitrous oxide can become an important greenhouse gas if the flux rates were somewhat elevated above modern levels (Roberson et al., 2011). However, an upper limit of 0.001 PAL for mid-Proterozoic pO₂ has been proposed by Planavsky et al. (2014b) which is much lower than the threshold at which N₂O mixing ratios decline markedly below the modern value of ~330 ppbv regardless of the flux rate (Roberson et al., 2011). High CO₂ and CH₄ levels may further reduce the greenhouse effect of N₂O (Byrne and Goldblatt, 2014). Thus, the accuracy of the mid-Proterozoic pO₂, pCO₂ and pCH₄ estimates is critical to the assessment of the N₂O-greenhouse hypothesis and further work needs to be done to assess the plausibility of this scenario.

When atmospheric and oceanic oxygen levels began to approach modern values in the Neoproterozoic, euxinia receded (Sperling et al., 2015) and the Cu inhibition of denitrification would have disappeared as well. However, there may have been periods of time in the Paleoproterozoic and early Paleozoic when euxinia was prevalent while pO_2 was significantly higher than in the Mesoproterozoic (Sperling et al., 2015). If this was the case, then those two intervals may be promising candidates for an N_2O -greenhouse.

5.6. Did the evolution of the nitrogen cycle play a role in eukaryogenesis?

The advent of aerobic nitrogen cycling in the late Neoarchean, even if transient and localized, could have permitted the evolution of eukaryotes, as these organisms cannot fix nitrogen and preferentially assimilate nitrate whereas prokaryotes can fix nitrogen or preferentially assimilate ammonium (Fawcett et al., 2011). However, there is no strong evidence that eukaryotes existed at this time (French et al., 2015). Also the apparent expansion of nitrate availability in the early Paleoproterozoic evidently did not trigger the rise of eukaryotes to ecological dominance, as microfossil evidence of their existence does not appear until the late Paleoproterozoic (Knoll et al., 2006) and hydrocarbon biomarker evidence is not certain until the late Neoproterozoic (Summons et al., 1988). Although nitrate was perhaps necessary, it was likely not sufficient for eukaryogenesis.

Once eukaryotes had evolved in the late Paleoproterozoic, nitrate segregation into shallow coastal regions during the late Paleoproterozoic and Mesoproterozoic would have geographically restricted the distribution of eukaryotes, which may have retarded their evolutionary diversification and hindered their ecological dominance outside these regions (Stüeken, 2013). Perhaps not until nitrate became widely available throughout the ocean upon deep ocean oxygenation in the late Neoproterozoic (or perhaps even later) did eukaryotes take

over the dominant ecological role and develop the diverse evolutionary aspect that we see today.

6. Conclusions

The evolution of the biogeochemical nitrogen cycle has been driven by biological innovations and the progressive, non-linear oxygenation of Earth's atmosphere and ocean. In particular, nitrogen isotopes can inform us about which metabolisms were active in ancient environments. N_2 fixation may have been a dominant nitrogen uptake pathway in the Mesoarchean, consistent with widespread anoxia; nitrate became locally and temporarily more abundant in the Neoarchean, consistent with brief and possibly restricted increases in surface O_2 ; and the Mesoproterozoic ocean was stratified with nitrate restricted to shallow waters, similar to stratification in sulfur at that time. From the Neoproterozoic onwards, nitrate appears to have been more common, though not permanently present. The inferred evolution of the nitrogen cycle thus strengthens current views of the progressive oxygenation of Earth's atmosphere and oceans.

Additional work is needed to fill major gaps in the database and to provide more accurate answers to some of the key questions about the Precambrian nitrogen cycle. Based on current evidence outlined above we draw the following conclusions:

- 1. Biological N_2 fixation appears to be a very ancient metabolism going back to at least 3.2 Gyr (Mehta and Baross, 2006; Raymond et al., 2004; Stüeken et al., 2015b). Abiotic nitrogen sources from lightning, volcanism and photochemistry were likely insufficient to sustain a significant biosphere (Sections 5.1, 5.2), especially after the evolution of oxygenic photosynthesis and a concurrent increase in bioproductivity (Canfield et al., 2010).
- 2. Molybdenum appears to have been sufficiently available to express nitrogenase enzymes since at least 3.2 Gyr, and it was evidently preferred over Fe and V nitrogenases throughout the entire Precambrian (Garvin et al., 2009; Godfrey and Falkowski, 2009; Koehler et al., in review; Stüeken, 2013; Stüeken et al., 2015b; Yamaguchi, 2002). Low Mo concentrations in seawater may have been compensated by biological adaptations (Section 5.5, e.g. Glass et al., 2013).
- 3. Following the first evidence for an oceanic nitrate reservoir at ~2.7 Ga (Godfrey and Falkowski, 2009), dissolved nitrate levels were probably low and spatially heterogeneous throughout most of the Precambrian (Fig. 6, Sections 4.3, 4.4, 4.5). This may have restricted the radiation of eukaryotes through much of the Proterozoic. On the other hand, nitrate availability alone was likely not the main driver of eukaryote evolution (Section 5.6).
- 4. Biologically-mediated nitrogen burial goes back to at least 3.8 Gyr, potentially affecting the atmospheric N_2 reservoir (Goldblatt et al., 2009; Johnson and Goldblatt, 2015; Papineau et al., 2005; Som et al., 2016; Stüeken, 2016; Stüeken et al., in review). Furthermore, biological N_2 O production may have been pronounced in the Proterozoic and possible in the early Paleozoic (Section 5.5, Buick, 2007a; Roberson et al., 2011). Through both of these processes, the nitrogen cycle could plausibly have played a role in global climate evolution, but missing constraints on fluxes and feedbacks prohibit firm quantitative assessments at this stage.

Acknowledgements

Financial support during the compilation of this manuscript was provided by the NASA postdoctoral program (EES), the NSF Graduate Research Fellowship Program (MAK), the Agouron Institute (grant number A41322 to RB) and the NSF FESD program (grant number 1338810, subcontract to RB). We thank Colin Goldblatt and one anonymous reviewer for constructive comments that improved the manuscript.

Appendix A. Supplementary data

Supplementary data to this article can be found online at http://dx.doi.org/10.1016/j.earscirev.2016.07.007.

References

- Ader, M., Sansjofre, P., Halverson, G.P., Busigny, V., Trindade, R.I., Kunzmann, M., Nogueira, A.C., 2014. Ocean redox structure across the Late Neoproterozoic oxygenation event: a nitrogen isotope perspective. Earth Planet. Sci. Lett 396, 1–13.
- Ader, M., Thomazo, C., Sansjofre, P., Busigny, V., Papineau, D., Laffont, R., Cartigny, P., Halverson, G.P., 2016. Interpretation of the nitrogen isotopic composition of Precambrian sedimentary rocks: assumptions and perspectives. Chem. Geol 429, 93–110.
- Algeo, T.J., Lyons, T.W., 2006. Mo-total organic carbon covariation in modern anoxic marine environments: implications for analysis of paleoredox and paleohydrographic conditions. Paleoceanography 21 (1). http://dx.doi.org/10.1029/2004PA001112.
- Algeo, T.J., Meyers, P.A., Robinson, R.S., Rowe, H., Jiang, G.Q., 2014. Icehouse–greenhouse variations in marine denitrification. Biogeosciences 11 (4), 1273–1295.
- Ali, M., Oshiki, M., Awata, T., Isobe, K., Kimura, Z., Yoshikawa, H., Hira, D., Kindaichi, T., Satoh, H., Fujii, T., Okabe, S., 2015. Physiological characterization of anaerobic ammonium oxidizing bacterium 'Candidatus Jettenia caeni'. Environ. Microbiol 17 (6), 2172–2189
- Altabet, M.A., 2007. Constrains on oceanic N balance/imbalance from sedimentary ¹⁵N records. Biogeosciences 15 (4), 75–86.
- Altabet, M.A., Francois, R., 1994. Sedimentary nitrogen isotopic ratio as a recorder for surface ocean nitrate utilization. Glob. Biogeochem. Cycles 8, 103–116.
- Altabet, M.A., Pilskaln, C., Thunell, R., Pride, C., Sigman, D., Chavez, F., Francois, R., 1999. The nitrogen isotope biogeochemistry of sinking particles from the margin of the Eastern North Pacific. Deep-Sea Res. I Oceanogr. Res. Pap 46 (4), 655–679.
- Anbar, A., 2008. Elements and evolution. Science 322, 1481-1483.
- Anbar, A.D., Knoll, A.H., 2002. Proterozoic ocean chemistry and evolution: a bioinorganic bridge? Science 297, 1137–1142.
- Anbar, A., Duan, Y., Lyons, T.W., Arnold, G.L., Kendall, B., Creaser, R.A., Kaufman, A.J., Gordon, G.W., Scott, C.T., Garvin, J., Buick, R., 2007. A whiff of oxygen before the Great Oxidation Event? Science 317 (5846), 1903–1906.
- Arnold, G.L., Anbar, A.D., Barling, J., Lyons, T.W., 2004. Molybdenum isotope evidence for widespread anoxia in mid-Proterozoic oceans. Science 304, 87–90.
- Axler, R.P., Gersberg, R.M., Goldman, C.R., 1980. Stimulation of nitrate uptake and photosynthesis by molybdenum in Castle Lake, California. Can. J. Fish. Aquat. Sci 37 (4), 707–712.
- Bauersachs, T., Kremer, B., Schouten, S., Sinninghe Damsté, J.S., 2009. A biomarker and δ^{15} N study of thermally altered Silurian cyanobacterial mats. Org. Geochem 40 (149–157), 2.
- Beaumont, V., Robert, F., 1999. Nitrogen isotope ratios of kerogens in Precambrian cherts: a record of the evolution of atmosphere chemistry? Precambrian Res 96, 63–82.
- Bebout, G.E., Fogel, M.L., 1992. Nitrogen-isotopic composition of metasedimentary rocks in the Catalina Schist, California: implications for metamorphic devolatilization history. Geochim. Cosmochim. Acta 56, 2839–2849.
- Bebout, G.E., Cooper, D.C., Bradley, A.D., Sadofsky, S.J., 1999. Nitrogen-isotope record of fluid-rock interactions in the Skiddaw Aureole and granite, English Lake District. Am. Mineral 84, 1495–1505.
- Bekker, A., Holland, H.D., 2012. Oxygen overshoot and recovery during the early Paleoproterozoic. Earth Planet. Sci. Lett 317, 295–304.
- Bekker, A., Holland, H.D., Wang, P.-L., Rumble III, D., Stein, H.J., Hannah, J.L., Coetzee, L.L., Beukes, N.J., 2004. Dating the rise of atmospheric oxygen. Nature 427, 117–120.
- Bellenger, J.P., Wichard, T., Kustka, A.B., Kraepiel, A.M.L., 2008. Uptake of molybdenum and vanadium by a nitrogen-fixing soil bacterium using siderophores. Nat. Geosci 1 (4) 243-246
- Berner, R.A., 2006. Geological nitrogen cycle and atmospheric N₂ over Phanerozoic time. Geology 34 (5), 413–415.
- Boyd, E.S., Peters, J.W., 2013. New insights into the evolutionary history of biological nitrogen fixation. Front. Microbiol 4. http://dx.doi.org/10.3389/fmicb.2013.00201.
- Boyd, S.R., Phillippot, P., 1998. Precambrian ammonium biogeochemistry: a study of the Moine metasediments, Scotland. Chem. Geol 144, 257–268.
- Boyd, E.S., Anbar, A.D., Miller, S., Hamilton, T.L., Lavin, M., Peters, J.W., 2011a. A late methanogen origin for molybdenum-dependent nitrogenase. Geobiology 9 (3),
- Boyd, E.S., Hamilton, T.L., Peters, J.W., 2011b. An alternative path for the evolution of biological nitrogen fixation. Front. Microbiol 2. http://dx.doi.org/10.3389/fmicb.2011.
- Boyle, R.A., Clark, J.R., Poulton, S.W., Shields-Zhou, G., Canfield, D.E., Lenton, T.M., 2013. Nitrogen cycle feedbacks as a control on euxinia in the mid-Proterozoic ocean. Nat. Commun 4. http://dx.doi.org/10.1038/ncomms2511.
- Brandes, J.A., Boctor, N.Z., Cody, G.D., Cooper, B.A., Hazen, R.M., Yoder Jr., H.S., 1998. Abiotic nitrogen reduction on the early earth. Nature 395, 365–367.
- Brewer, P.G., Murray, J.W., 1973. Carbon, nitrogen and phosphorus in the Black Sea. Deep Sea Res. Oceanogr. Abstr 20 (9), 803–818.
- Brochier, C., Philippe, H., 2002. A non-hyperthermophilic ancestor for bacteria. Nature 417, 244.
- Brocks, J.J., Love, G.D., Summons, R.E., Knoll, A.H., Logan, G.A., Bowden, S.A., 2005. Biomarker evidence for green and purple sulphur bacteria in a stratified Palaeoproterozoic sea. Nature 437 (7060), 866–870.
- Brunner, B., Contreras, S., Lehmann, M.F., Matantseva, O., Rollog, M., Kalvelage, T., Klockgether, G., Lavik, G., Jetten, M.S.M., Kartal, B., Kuypers, M.M., 2013. Nitrogen

- isotope effects induced by anammox bacteria. Proc. Natl. Acad. Sci 110 (47), 18994–18999.
- Buick, R., 2007a. Did the Proterozoic 'Canfield Ocean' cause a laughing gas greenhouse? Geobiology 5 (2), 97–100.
- Buick, R., 2007b. The earliest records of life on Earth. In: Sullivan, W.T.I., Baross, J. (Eds.), Planets and Life: The Emerging Science of Astrobiology. Cambridge University Press, pp. 237–264.
- Buick, R., 2008. When did oxygenic photosynthesis evolve? Philos. Trans. R. Soc. B 363 (1504), 2731–2743.
- Busigny, V., Cartigny, P., Philippot, P., Ader, M., Javoy, M., 2003. Massive recycling of nitrogen and other fluid-mobile elements (K, Rb, Cs, H) in a cold slab environment: evidence from HP to UHP oceanic metasediments of the Schistes Lustrés nappe (western Alps, Europe). Earth Planet. Sci. Lett 215 (1), 27–42.
- Busigny, V., Lebeau, O., Ader, M., Krapež, B., Bekker, A., 2013. Nitrogen cycle in the Late Archean ferruginous ocean. Chem. Geol 362, 115–130.
- Butterfield, N.J., 2009. Macroevolutionary turnover through the Ediacaran transition: ecological and biogeochemical implications. In: Craig, J., Thurow, J., Thusu, B., Whitham, A., Abutarruma, Y. (Eds.), Global Neoproterozoic Petroleum Systems: The Emerging Potential in North Africa. Special Publications. The Geological Society of London, London
- Byrne, B., Goldblatt, C., 2014. Diminished greenhouse warming from Archean methane due to solar absorption lines. Clim. Past Discuss. 10, 4229–4256.
- Canfield, D.E., 1998. A new model for Proterozoic ocean chemistry. Nature 396, 450–453.
- Canfield, D.E., 2005. The early history of atmospheric oxygen: homage to Robert M. Garrels. Annu. Rev. Earth Planet. Sci 33, 1–36.
- Canfield, D.E., Rosing, M.T., Bjerrum, C., 2006. Early anaerobic metabolisms. Philos. Trans. R. Soc. B 361, 1819–1836.
- Canfield, D.E., Poulton, S.W., Narbonne, G.M., 2007. Late-Neoproterozoic deep-ocean oxygenation and the rise of animal life. Science 315 (5808), 92–95.
- Canfield, D.E., Poulton, S.W., Knoll, A.H., Narbonne, G.M., Ross, G., Goldberg, T., Strauss, H., 2008. Ferruginous conditions dominated later Neoproterozoic deep-water chemistry. Science 321 (5891), 949–952.
- Canfield, D.E., Glazer, A.N., Falkowski, P.G., 2010. The evolution and future of Earth's nitrogen cycle. Science 330 (6001), 192–196.
- Casciotti, K.L., 2009. Inverse kinetic isotope fractionation during bacterial nitrite oxidation. Geochim. Cosmochim. Acta 73 (7), 2061–2076.
- Casciotti, K.L., Sigman, D.M., Ward, B.B., 2003. Linking diversity and stable isotope fractionation in ammonia-oxidizing bacteria. Geomicrobiol J 20 (4), 335–353.
- Chen, X., Ling, H.F., Vance, D., Shields-Zhou, G.A., Zhu, M., Poulton, S.W., Och, L., Jiang, S.-Y., Cremonese, L., Archer, C., 2015. Rise to modern levels of ocean oxygenation coincided with the Cambrian radiation of animals. Nat. Commun 6.
- Christensen, J.P., Murray, J.W., Devol, A.H., Codispoti, L.A., 1987. Denitrification in continental shelf sediments has major impact on the oceanic nitrogen budget. Glob. Biogeochem. Cycles 1 (2), 97–116.
- Chyba, C., Sagan, C., 1992. Endogenous production, exogenous delivery and impact-shock synthesis of organic molecules: an inventory for the origins of life. Nature 355, 125–132.
- Cremonese, L., Shields-Zhou, G.A., Struck, U., Ling, H.F., Och, L.M., 2014. Nitrogen and organic carbon isotope stratigraphy of the Yangtze Platform during the Ediacaran–Cambrian transition in South China. Palaeogeogr. Palaeoclimatol. Palaeoecol 398, 165–186.
- Crowe, S.A., Døssing, L.N., Beukes, N.J., Bau, M., Kruger, S.J., Frei, R., Canfield, D.E., 2013. Atmospheric oxygenation three billion years ago. Nature 501 (7468), 535–538.
- Dahl, T.W., Hammarlund, E.U., Anbar, A.D., Bond, D.P., Gill, B.C., Gordon, G.W., Knoll, A.H., Nielsen, A.T., Schovsbo, N.H., Canfield, D.E., 2010. Devonian rise in atmospheric oxygen correlated to the radiations of terrestrial plants and large predatory fish. Proc. Natl. Acad. Sci 107 (42), 17911–17915.
- Devol, A.H., 2015. Denitrification, anammox, and $\rm N_2$ production in marine sediments. Ann. Rev. Mar. Sci 7, 403–423.
- Duhme, A.K., Dauter, Z., Hider, R.C., Pohl, S., 1996. Complexation of molybdenum by siderophores: synthesis and structure of the double-helical cis-dioxomolybdenum (VI) complex of a bis (catecholamide) siderophore analogue. Inorg. Chem 35 (10), 3059–3061.
- Eigenbrode, J.L., Freeman, K.H., 2006. Late Archean rise of aerobic microbial ecosystems. Proc. Natl. Acad. Sci 103 (43), 15759–15764.
- Elderfield, H., Schultz, A., 1996. Mid-ocean ridge hydrothermal fluxes and the chemical composition of the ocean. Annu. Rev. Earth Planet. Sci 24, 191–224.
- Emerson, S., Hedges, J., 2008. Chemical Oceanography and the Marine Carbon Cycle. Cambridge University Press, Cambridge, UK.
- England, G.L., Rasmussen, B., Krapez, B., Groves, D.I., 2002. Palaeoenvironmental significance of rounded pyrite in siliclastic sequences of the Late Archaean Witwatersrand Basin: oxygen-deficient atmosphere or hydrothermal alteration? Sedimentology 49, 1133–1156.
- Falkowski, P.G., Godfrey, L.V., 2008. Electrons, life and the evolution of Earth's oxygen cycle. Philos. Trans. R. Soc. Lond. B 363, 2705–2716.
- Fawcett, S.E., Lomas, M.W., Casey, J.R., Ward, B.B., Sigman, D.M., 2011. Assimilation of upwelled nitrate by small eukaryotes in the Sargasso Sea. Nat. Geosci 4 (10), 717–722.
- Fennel, K., Follows, M., Falkowski, P.G., 2005. The co-evolution of the nitrogen, carbon and oxygen cycles in the Proterozoic ocean. Am. J. Sci 305, 526–545.
- Fike, D.A., Grotzinger, J.P., Pratt, L.M., Summons, R.E., 2006. Oxidation of the Ediacaran ocean. Nature 444 (7120), 744–747.
- French, K.L., Hallmann, C., Hope, J.M., Schoon, P.L., Zumberge, J.A., Hoshino, Y., Peters, C.A., George, S.C., Love, G.D., Brocks, J.J., Buick, R., 2015. Reappraisal of hydrocarbon biomarkers in Archean rocks. Proc. Natl. Acad. Sci 112 (9), 5915–5920.

- Freudenthal, T., Wagner, T., Wenzhoefer, F., Zabel, M., Wefer, G., 2001. Early diagenesis of organic matter from sediments of the eastern subtropical Atlantic: evidence from stable nitrogen and carbon isotopes. Geochim. Cosmochim. Acta 65 (11), 1795–1808.
- Froelich, P., Klinkhammer, G.P., Bender, M.A.A., Luedtke, N.A., Heath, G.R., Cullen, D., Dauphin, P., Hammond, D., Hartman, B., Maynard, V., 1979. Early oxidation of organic matter in pelagic sediments of the eastern equatorial Atlantic: suboxic diagenesis. Geochim. Cosmochim. Acta 43 (7), 1075–1090.
- Fuchsman, C.A., Murray, J.W., Konovalov, S.K., 2008. Concentration and natural stable isotope profiles of nitrogen species in the Black Sea. Mar. Chem 111, 90–105.
- Fulton, J.M., Arthur, M.A., Freeman, K.H., 2012. Black Sea nitrogen cycling and the preservation of phytoplankton δ¹⁵N signals during the Holocene. Glob. Biogeochem. Cycles 26 (2).
- Füssel, J., Lam, P., Lavik, G., Jensen, M.M., Holtappels, M., Günter, M., Kuypers, M.M., 2012. Nitrite oxidation in the Namibian oxygen minimum zone. ISME J 6 (6), 1200–1209.
- Garvin, J., Buick, R., Anbar, A.D., Arnold, G.L., Kaufman, A.J., 2009. Isotopic evidence for an aerobic nitrogen cycle in the latest Archean. Science 323, 1045–1048.
- Giblin, A.E., Tobias, C.R., Song, B., Weston, N., Banta, G.T., Rivera-Monroy, V.H., 2013. The importance of dissimilatory nitrate reduction to ammonium (DNRA) in the nitrogen cycle of coastal ecosystems. Oceanography 26 (3), 124–131.
- Gilleaudeau, G.J., Kah, L.C., 2013a. Carbon isotope records in a Mesoproterozoic epicratonic sea: carbon cycling in a low-oxygen world. Precambrian Res 228, 85–101.
- Gilleaudeau, G.J., Kah, L.C., 2013b. Oceanic molybdenum drawdown by epeiric sea expansion in the Mesoproterozoic. Chem. Geol 356, 21–37.
- Gilleaudeau, G.J., Kah, L.C., 2015. Heterogeneous redox conditions and a shallow chemocline in the Mesoproterozoic ocean: evidence from carbon–sulfur–iron relationships. Precambrian Res 257, 94–108.
- Glass, J.B., Orphan, V., 2012. Trace metal requirements for microbial enzymes involved in the production and consumption of methane and nitrous oxide. Front. Microbiol 3, 1–20
- Glass, J.B., Wolfe-Simon, F., Anbar, A.D., 2009. Coevolution of metal availability and nitrogen assimilation in cyanobacteria and algae. Geobiology 7, 100–123.
- Glass, J.B., Wolfe-Simon, F., Elser, J.J., Anbar, A.D., 2010. Molybdenum-nitrogen colimitation in freshwater and coastal heterocystous cyanobacteria. Limnol. Oceanogr 55 (2), 667–676.
- Glass, J.B., Poret-Peterson, A.T., Wolfe-Simon, F. and Anbar, A.D., 2013. Molybdenum limitation induces expression of the molybdate-binding protein mop in a freshwater nitrogen-fixing Cyanobacterium. Adv. Microb., 3 (6A): ID 37924.
- Godfrey, L.V., Falkowski, P.G., 2009. The cycling and redox state of nitrogen in the Archaean ocean. Nat. Geosci 2, 725–729.
- Godfrey, L.V., Glass, J.B., 2011. The geochemical record of the ancient nitrogen cycle, nitrogen isotopes, and metal cofactors. Methods Enzymol 486, 483–506.
- Godfrey, L.V., Poulton, S.W., Bebout, G.E., Fralick, P.W., 2013. Stability of the nitrogen cycle during development of sulfidic water in the redox-stratified late Paleoproterozoic ocean. Geology 41 (6), 655–658.
- Goldblatt, C., Claire, M.W., Lenton, T.M., Matthews, A.J., Watson, A.J., Zahnle, K.J., 2009. Nitrogen-enhanced greenhouse warming on early Earth. Nat. Geosci 2 (12), 891–896.
- Granger, J., Ward, B.B., 2003. Accumulation of nitrogen oxides in copper-limited cultures of denitrifying bacteria. Limnol. Oceanogr 48, 313–318.
- Granger, J., Prokopenko, M.G., Sigman, D.M., Mordy, C.W., Morse, Z.M., Morales, L.V., Sambrotto, R.N., Plessen, B., 2011. Coupled nitrification-denitrification in sediment of the eastern Bering Sea shelf leads to ¹⁵N enrichment of fixed N in shelf waters. J. Geophys. Res 116. http://dx.doi.org/10.1029/2010JC006751.
- Gregory, D.D., Large, R.R., Halpin, J.A., Steadman, J.A., Hickman, A.H., Ireland, T.R., Holden, P., 2015. The chemical conditions of the late Archean Hamersley basin inferred from whole rock and pyrite geochemistry with Δ^{33} S and δ^{34} S isotope analyses. Geochim. Cosmochim. Acta 149, 223–250.
- Griffin, B.M., Schott, J., Schink, B., 2007. Nitrite, an electron donor for anoxygenic photosynthesis. Science 316 (5833), 1870.
- Grotzinger, J.P., Kasting, J.F., 1993. New constraints on Precambrian ocean composition. J. Geol 101, 235–243.
- Guy, B.M., Ono, S., Gutzmer, J., Kaufman, A.J., Lin, Y., Fogel, M.L., Beukes, N.J., 2012. A multiple sulfur and organic carbon isotope record from non-conglomeratic sedimentary rocks of the Mesoarchean Witwatersrand Supergroup, South Africa. Precambrian Res 216-219, 208-231.
- Habicht, K.S., Gade, M., Thamdrup, B., Berg, P., Canfield, D.E., 2002. Calibration of sulfate levels in the Archean Ocean. Science 298, 2372–2374.
- Haendel, D., Muehle, K., Nitzsche, H.-M., Stiehl, G., Wand, U., 1986. Isotopic variations of the fixed nitrogen in metamorphic rocks. Geochim. Cosmochim. Acta 50, 749–758.
- Haltia, T., Brown, K., Tegoni, M., Cambillau, C., Saraste, M., Mattila, K., Djinovic-Carugo, K., 2003. Crystal structure of nitrous oxide reductase from *Paracoccus denitrificans* at 1.6 A resolution. Biochem. J 369, 77–88.
- Hardisty, D.S., Lu, Z., Planavsky, N.J., Bekker, A., Philippot, P., Zhou, X., Lyons, T.W., 2014. An iodine record of Paleoproterozoic surface ocean oxygenation. Geology 42 (7), 619–622.
- Henderson-Sellers, A., Schwartz, A.W., 1980. Chemical evolution and ammonia in the early Earth's atmosphere. Nature 287 (5782), 526–528.
- Henry, R.B.C., Edmunds, M.G., Köppen, J., 2000. On the cosmic origins of carbon and nitrogen. Astrophys. J 541, 660–674.
- Higgins, M.B., Robinson, R.S., Carter, S.J., Pearson, A., 2010. Evidence from chlorin nitrogen isotopes for alternating nutrient regimes in the Eastern Mediterranean Sea. Earth Planet. Sci. Lett 290 (1), 102–107.
- Higgins, M.B., Robinson, R.S., Husson, J.M., Carter, S.J., Pearson, A., 2012. Dominant eukaryotic export production during ocean anoxic events reflects the importance of recycled NH₄⁺. Proc. Natl. Acad. Sci 109 (7), 2269–2274.
- Hoch, M.P., Fogel, M.L., Kirchman, D.L., 1992. Isotope fractionation associated with ammonium uptake by a marine bacterium. Limnol. Oceanogr 37 (7), 1447–1459.

- Hoffman, P.F., Kaufman, A.J., Halverson, G.P., Schrag, D.P., 1998. A Neoproterozoic snow-ball earth. Science 281 (5381), 1342–1346.
- Hoffman, B.M., Lukoyanov, D., Yang, Z.Y., Dean, D.R., Seefeldt, L.C., 2014. Mechanism of nitrogen fixation by nitrogenase: the next stage. Chem. Rev. 114 (8), 4041–4062.
- Hulth, S., Aller, R.C., Gilbert, F., 1999. Coupled anoxic nitrification/manganese reduction in marine sediments. Geochim. Cosmochim. Acta 63 (1), 49–66.
- Isley, A.E., Abbott, D.H., 1999. Plume-related mafic volcanism and the deposition of banded iron formation. J. Geophys. Res. Solid Earth 104 (B7), 15461–15477.
- Izon, G., Zerkle, A.L., Zhelezinskaia, I., Farquhar, J., Newton, R.J., Poulton, S.W., Eigenbrode, J.L., Claire, M.W., 2015. Multiple oscillations in Neoarchaean atmospheric chemistry. Earth Planet. Sci. Lett 431, 264–273.
- Jacquot, J.E., Kondo, Y., Knapp, A.N., Moffett, J.W., 2013. The speciation of copper across active gradients in nitrogen-cycle processes in the eastern tropical South Pacific. Limnol. Oceanogr 58 (4), 1387–1394.
- Jia, Y., 2006. Nitrogen isotope fractionations during progressive metamorphism: a case study from the Paleozoic Cooma metasedimentary complex, southeastern Australia. Geochim. Cosmochim. Acta 70, 5201–5214.
- Jia, Y., Kerrich, R., 2004. Nitrogen 15-enriched Precambrian kerogen and hydrothermal systems. Geochem. Geophys. Geosyst 5 (7). http://dx.doi.org/10.1029/ 2004GC000716.
- Johnson, B., Goldblatt, C., 2015. The nitrogen budget of earth. Earth Sci. Rev. 148, 150–173.
 Johnson, J.E., Gerpheide, A., Lamb, M.P., Fischer, W.W., 2014. O₂ constraints from Paleoproterozoic detrital pyrite and uraninite. Geol. Soc. Am. Bull http://dx.doi.org/10.1130/B30949.1.
- Johnston, D.T., Poulton, S.W., Goldberg, T., Sergeev, V.N., Podkovyrov, V., Vorob'eva, N.G., Bekker, A., Knoll, A.H., 2012. Late Ediacaran redox stability and metazoan evolution. Earth Planet. Sci. Lett 335, 25–35.
- Johnston, D.T., Poulton, S.W., Tosca, N.J., O'Brien, T., Halverson, G.P., Schrag, D.P., Macdonald, F.A., 2013. Searching for an oxygenation event in the fossiliferous Ediacaran of northwestern Canada. Chem. Geol 362, 273–286.
- Junium, C.K., Arthur, M.A., 2007. Nitrogen cycling during the Cretaceous, Cenomanian– Turonian Oceanic Anoxic Event II. Geochem. Geophys. Geosyst 8 (3). http://dx.doi. org/10.1029/2006GC001328.
- Kah, L.C., Bartley, J.K., 2011. Protracted oxygenation of the Proterozoic biosphere. Int. Geol. Rev. 53 (11–12), 1424–1442.
- Kah, L.C., Lyons, T.W., Frank, T.D., 2004. Low marine sulphate and protracted oxygenation of the Proterozoic biosphere. Nature 431, 834–838.
- Kalvelage, T., Lavik, G., Lam, P., Contreras, S., Arteaga, L., Löscher, C.R., Oschlies, A., Paulmier, A., Stramma, L., Kuypers, M.M., 2013. Nitrogen cycling driven by organic matter export in the South Pacific oxygen minimum zone. Nat. Geosci 6 (3), 228–234.
- Karanasios, K.A., Vasiliadou, I.A., Pavlou, S., Vayenas, D.V., 2010. Hydrogenotrophic denitrification of potable water: a review. J. Hazard. Mater 180 (1), 20–37.
- Kartal, B., Kuypers, M.M., Lavik, G., Schalk, J., Op den Camp, H.J., Jetten, M.S., Strous, M., 2007. Anammox bacteria disguised as denitrifiers: nitrate reduction to dinitrogen gas via nitrite and ammonium. Environ. Microbiol 9 (3), 635–642.
- Kasting, J.F., 1990. Bolide impacts and the oxidation state of carbon in the Earth's early atmosphere. Orig. Life Evol. Biosph 20 (3–4), 199–231.
- Kasting, J.F., Siefert, J.L., 2001. Biogeochemistry: the nitrogen fix. Nature 412 (6842), 26–27
- Kasting, J.F., Walker, J.C., 1981. Limits on oxygen concentration in the prebiological atmosphere and the rate of abiotic fixation of nitrogen. J. Geophys. Res. Oceans 86 (C2), 1147–1158.
- Kavanagh, L., Goldblatt, C., 2015. Using raindrops to constrain past atmospheric density. Earth Planet. Sci. Lett 413, 51–58.
- Kendall, B., Creaser, R.A., Gordon, G.W., Anbar, A., 2009. Re-Os and Mo isotope systematics of black shales from the middle Proterozoic Velkerri and Wollogoran formations, McArthur basin, northern Australia. Geochim. Cosmochim. Acta 73, 2534-2558.
- Kendall, B., Reinhard, C.T., Lyons, T.W., Kaufman, A.J., Poulton, S.W., Anbar, A., 2010. Pervasive oxygenation along late Archaean ocean margins. Nat. Geosci 3, 647–652.
- Kendall, B., Gordon, G.W., Poulton, S.W., Anbar, A.D., 2011. Molybdenum isotope constraints on the extent of late Paleoproterozoic ocean euxinia. Earth Planet. Sci. Lett 307 (3), 450–460.
- Kendall, B., Creaser, R.A., Reinhard, C.T., Lyons, T.W., Anbar, A.D., 2015a. Transient episodes of mild environmental oxygenation and oxidative continental weathering during the late Archean. Sci. Adv 1 (10). http://dx.doi.org/10.1126/sciadv.1500777.
- Kendall, B., Komiya, T., Lyons, T.W., Bates, S.M., Gordon, G.W., Romaniello, S.J., Jiang, G., Creaser, R.A., Xiao, S., McFadden, K., Sawaki, Y., Tahata, M., Shu, D., Han, J., Li, Y., Chu, X., Anbar, A.D., 2015b. Uranium and molybdenum isotope evidence for an episode of widespread ocean oxygenation during the late Ediacaran Period. Geochim. Cosmochim. Acta 156, 173–193.
- Kessler, A.J., Bristow, L.A., Cardenas, M.B., Glud, R.N., Thamdrup, B., Cook, P.L., 2014. The isotope effect of denitrification in permeable sediments. Geochim. Cosmochim. Acta 133, 156–167.
- Kikumoto, R., Tahata, M., Nishizawa, M., Sawaki, Y., Maruyama, S., Shu, D., Han, J., Komiya, T., Takai, K., Ueno, Y., 2014. Nitrogen isotope chemostratigraphy of the Ediacaran and Early Cambrian platform sequence at Three Gorges, South China. Gondwana Res 25 (3), 1057–1069.
- Kite, E.S., Williams, J.P., Lucas, A., Aharonson, O., 2014. Low palaeopressure of the martian atmosphere estimated from the size distribution of ancient craters. Nat. Geosci 7 (5), 335–339.
- Knoll, A.H., Javaux, E.J., Hewitt, D., Cohen, P., 2006. Eukaryotic organisms in Proterozoic oceans. Philos. Trans. R. Soc. Lond. B 361, 1023–1038.
- Koehler, M.C., Stüeken, E.E., Kipp, M.A., Buick, R., Knoll, A.H., 2016. Spatial and temporal Trends in Precambrian Nitrogen Cycling: A Mesoproterozoic offshore Nitrate Minimum in review.

- Krissansen-Totton, J., Buick, R., Catling, D.C., 2015. A statistical analysis of the carbon isotope record from the Archean to Phanerozoic and implications for the rise of oxygen. Am. I. Sci 315 (4), 275–316.
- Kritee, K., Sigman, D.M., Granger, J., Ward, B.B., Jayakumar, A., Deutsch, C., 2012. Reduced isotope fractionation by denitrification under conditions relevant to the ocean. Geochim. Cosmochim. Acta 92, 243–259.
- Kuga, M., Carrasco, N., Marty, B., Marrocchi, Y., Bernard, S., Rigaudier, T., Fleury, B., Tissandier, L., 2014. Nitrogen isotopic fractionation during abiotic synthesis of organic solid particles. Earth Planet. Sci. Lett 393, 2–13.
- Kuhn, W.R., Atreya, S.K., 1979. Ammonia photolysis and the greenhouse effect in the primordial atmosphere of the Earth. Icarus 37 (1), 207–213.
- Kump, L.R., Junium, C., Arthur, M.A., Brasier, A., Fallick, A., Melezhik, V., Lepland, A., CČrne, A.E., Luo, G., 2011. Isotopic evidence for massive oxidation of organic matter following the Great Oxidation Event. Science 334 (6063), 1694–1696.
- Kurzweil, F., Claire, M.W., Thomazo, C., Peters, M., Hannington, M., Strauss, H., 2013. Atmospheric sulfur rearrangement 2.7 billion years ago: evidence for oxygenic photosynthesis. Earth Planet. Sci. Lett 366, 17–26.
- Kurzweil, F., Wille, M., Schoenberg, R., Taubald, H., van Kranendonk, M.J., 2015. Continuously increasing δ⁹⁸Mo values in Neoarchean black shales and iron formations from the Hamersley Basin. Geochim. Cosmochim. Acta 164, 523–542.
- Lalonde, S.V., Konhauser, K.O., 2015. Benthic perspective on Earth's oldest evidence for oxygenic photosynthesis. Proc. Natl. Acad. Sci 112 (4), 995–1000.
- Lam, P., Lavik, G., Jensen, M.M., van de Vossenberg, J., Schmid, M., Woebken, D., Gutierrez, D., Amann, R., Jetten, M.S.M., Kuypers, M.M.M., 2009. Revising the nitrogen cycle in the Peruvian oxygen minimum zone. Proc. Natl. Acad. Sci 106, 4752–4757.
- LaPorte, D.F., Holmden, C., Patterson, W.P., Loxton, J.D., Melchin, M.J., Mitchell, C.E., Finney, S.C., Sheets, H.D., 2009. Local and global perspectives on carbon and nitrogen cycling during the Hirnantian glaciation. Palaeogeogr. Palaeoclimatol. Palaeoecol 276, 182–195.
- Lehman, M.R., Bernasconi, S.M., Barbieri, A., McKenzie, J.A., 2002. Preservation of organic matter and alteration of its carbon and nitrogen isotope composition during simulated and in situ early sedimentary diagenesis. Geochim. Cosmochim. Acta 66 (20), 3573–3584.
- Lenton, T.M., Boyle, R.A., Poulton, S.W., Shields-Zhou, G.A., Butterfield, N.J., 2014. Co-evolution of eukaryotes and ocean oxygenation in the Neoproterozoic era. Nat. Geosci 7 (4), 257–265.
- Li, L., Sherwood Lollar, B., Li, H., Wortmann, U.G., Lacrampe-Couloume, G., 2012. Ammonium stability and nitrogen isotope fractionations for NH₄²-NH_{3(aq)}-NH_{3(gas)} systems at 20–70 °C and pH of 2–13: applications to habitability and nitrogen cycling in low-temperature hydrothermal systems. Geochim. Cosmochim. Acta 84, 280–296.
- Li, L., Zheng, Y.F., Cartigny, P., Li, J., 2014. Anomalous nitrogen isotopes in ultrahighpressure metamorphic rocks from the Sulu orogenic belt: effect of abiotic nitrogen reduction during fluid-rock interaction. Earth Planet. Sci. Lett 403, 67–78.
- Liang, M.C., Heays, A.N., Lewis, B.R., Gibson, S.T., Yung, Y.L., 2007. Source of nitrogen isotope anomaly in HCN in the atmosphere of Titan. Astrophys. J. Lett 664 (2). http://dx.doi.org/10.1086/520881.
- Liermann, L.J., Guynn, R.L., Anbar, A., Brantley, S.L., 2005. Production of a molybdophore during metal-targeted dissolution of silicates by soil bacteria. Chem. Geol 220 (3), 285–302.
- Lilley, M.D., Butterfield, D.A., Olson, E.J., Lupton, J.E., Macko, S.A., McDuff, R.E., 1993. Anomalous CH₄ and NH₄⁺ concentrations at an unsedimented mid-ocean-ridge hydrothermal system. Nature 364 (6432), 45–47.
- Little, S.H., Vance, D., Lyons, T.W., McManus, J., 2015. Controls on trace metal authigenic enrichment in reducing sediments: insights from modern oxygen-deficient settings. Am. J. Sci 315 (2), 77–119.
- Luo, G., Junium, C.K., Kump, L.R., Huang, J., Li, C., Feng, Q., Shi, X., Bai, X., Xie, S., 2014a. Shallow stratification prevailed for 1700 to 1300 Ma ocean: evidence from organic carbon isotopes in the North China Craton. Earth Planet. Sci. Lett 400, 219–232.
- Luo, G., Ono, S., Huang, J., Algeo, T.J., Li, C., Zhou, L., Robinson, A., Lyons, T.W., Xie, S., 2014b.

 Decline in Oceanic Sulfate Levels during the Early Mesoproterozoic. Precambrian
 Research
- Luo, G., Algeo, T.J., Zhan, R., Yan, D., Huang, J., Liu, J., Xie, S., 2015. Perturbation of the marine nitrogen cycle during the Late Ordovician glaciation and mass extinction. Palaeogeogr. Palaeoclimatol. Palaeoecol http://dx.doi.org/10.1016/j.palaeo.2015.07. 018.
- Luo, G., Ono, S., Beukes, N.J., Wang, D.T., Xie, S., Summons, R.E., 2016. Rapid oxygenation of Earth's atmosphere 2.33 billion years ago. Sci. Adv 2 (5). http://dx.doi.org/10.1125/ sciadv.1600134.
- Luther, G.W., Sundby, B., Lewis, B.L., Brendel, P.J., Silverberg, N., 1997. Interactions of manganese with the nitrogen cycle: alternative pathways to dinitrogen. Geochim. Cosmochim. Acta 61 (19), 4043–4052.
- Lyons, T.W., Reinhard, C.T., Planavsky, N.J., 2014. The rise of oxygen in Earth's early ocean and atmosphere. Nature 506, 307–315.
- Marshall, C.R., 2006. Explaining the Cambrian "explosion" of animals. Annu. Rev. Earth Planet. Sci 34, 355–384.
- Martens-Habbena, W., Berube, P.M., Urakawa, H., José, R., Stahl, D.A., 2009. Ammonia oxidation kinetics determine niche separation of nitrifying Archaea and Bacteria. Nature 461, 976–979.
- Marty, B., 2012. The origins and concentrations of water, carbon, nitrogen and noble gases on Earth. Earth Planet. Sci. Lett 313, 56–66.
- Marty, B., Zimmermann, L., Pujol, M., Burgess, R., Philippot, P., 2013. Nitrogen isotopic composition and density of the Archean atmosphere. Science 342 (6154), 101–104.
- Mather, T.A., Pyle, D.M., Allen, A.G., 2004. Volcanic source for fixed nitrogen in the early Earth's atmosphere. Geology 32 (10), 905–908.

- McCready, R.G.L., Gould, W.D., Barendregt, R.W., 1983. Nitrogen isotope fractionation during the reduction of NO₃⁻ to NH₄⁺ by Desulfovibrio sp. Can. J. Microbiol 29 (2), 231_234
- McElroy, M.B., 1983. Marine biological controls on atmospheric CO₂ and climate. Nature 302, 328–329.
- McGlynn, S.E., Boyd, E.S., Peters, J.W., Orphan, V.J., 2012. Classifying the metal dependence of uncharacterized nitrogenases. Front. Microbiol 3 http://dx.doi.org/10.3389/fmicb. 2012.00419.
- McManus, J., Nägler, T.F., Siebert, C., Wheat, C.G., Hammond, D.E., 2002. Oceanic molybdenum isotope fractionation: diagenesis and hydrothermal ridge-flank alteration. Geochem. Geophys. Geosyst 3 (12), 1–9.
- Mehta, M.P., Baross, J.A., 2006. Nitrogen fixation at 92 °C by a hydrothermal vent archaeon. Science 314 (5806), 1783–1786.
- Mingram, B., Bräuer, K., 2001. Ammonium concentration and nitrogen isotope composition in metasedimentary rocks from different tectonometamorphic units of the European Variscan Belt. Geochim. Cosmochim. Acta 65 (2), 273–287.
- Moebius, J., 2013. Isotope fractionation during nitrogen remineralization (ammonification): implications for nitrogen isotope biogeochemistry. Geochim. Cosmochim. Acta 105. 422–432.
- Moore, H., 1977. The isotopic composition of ammonia, nitrogen dioxide and nitrate in the atmosphere. Atmos. Environ 11 (12), 1239–1243.
- Moore, J.K., Braucher, O., 2007. Observations of dissolved iron concentrations in the World Ocean: implications and constraints for ocean biogeochemical models. Biogeosci. Discuss 4 (2), 1241–1277.
- Morales, L.V., Granger, J., Chang, B.X., Prokopenko, M.G., Plessen, B., Gradinger, R., Sigman, D.M., 2014. Elevated ¹⁵N/¹⁴N in particulate organic matter, zooplankton, and diatom frustule-bound nitrogen in the ice-covered water column of the Bering Sea eastern shelf. Deep-Sea Res. II Top. Stud. Oceanogr 109, 100–111.
- Mulder, A., Van de Graaf, A.A., Robertson, L.A., Kuenen, J.G., 1995. Anaerobic ammonium oxidation discovered in a denitrifying fluidized-bed reactor. FEMS Microbiol. Ecol 16 (3), 177–183.
- Müller, P.J., 1977. CN ratios in Pacific deep-sea sediments: effect of inorganic ammonium and organic nitrogen compounds sorbed by clays. Geochim. Cosmochim. Acta 41 (6), 765–776.
- Narbonne, G.M., 2005. The Ediacara biota: Neoproterozoic origin of animals and their ecosystems. Annu. Rev. Earth Planet. Sci 33, 421–442.
- Navarro-González, R., Molina, M.J., Molina, L.T., 1998. Nitrogen fixation by volcanic lightning in the early Earth. Geophys. Res. Lett 25 (16), 3123–3126.
- Navarro-Gonzalez, R., McKay, C.P., Nna Mvondo, D., 2001. A possible nitrogen crisis for Archaean life due to reduced nitrogen fixation by lightning. Nature 412, 61–64.
- Nishizawa, M., Miyazaki, J., Makabe, A., Koba, K., Takai, K., 2014. Physiological and isotopic characteristics of nitrogen fixation by hyperthermophilic methanogens: key insights into nitrogen anabolism of the microbial communities in Archean hydrothermal systems. Geochim. Cosmochim. Acta 138, 117–135.
- Nna-Mvondo, D., Navarro-González, R., Raulin, F., Coll, P., 2005. Nitrogen fixation by corona discharge on the early Precambrian Earth. Orig. Life Evol. Biosph 35 (5), 401–409.
- Och, L.M., Shields-Zhou, G.A., 2012. The Neoproterozoic oxygenation event: environmental perturbations and biogeochemical cycling. Earth Sci. Rev. 110 (1), 26–57.
- Ohkouchi, N., Kashiyama, Y., Kuroda, J., Ogawa, N.O., Kitazato, H., 2006. The importance of diazotrophic cyanobacteria as primary producers during Cretaceous Oceanic Anoxic Event 2. Biogeosciences 3, 467–478.
- Olson, S.L., Kump, L.R., Kasting, J.F., 2013. Quantifying the areal extent and dissolved oxygen concentrations of Archean oxygen oases. Chem. Geol 362, 35–43.
- Özsoy, E., Ünlüata, Ü., 1997. Oceanography of the Black Sea: a review of some recent results. Earth Sci. Rev. 42 (4), 231–272.
- Palya, A.P., Buick, I.S., Bebout, G.E., 2011. Storage and mobility of nitrogen in the continental crust: evidence from partially melted metasedimentary rocks, Mt. Stafford, Australia. Chem. Geol 281 (3), 211–226.
- Papineau, D., Mojzsis, S.J., Karhu, J.A., Marty, B., 2005. Nitrogen isotopic composition of ammoniated phyllosilicates: case studies from Precambrian metamorphosed sedimentary rocks. Chem. Geol 216 (1), 37–58.
- Papineau, D., Purohit, R., Goldberg, T., Pi, D., Shields, G.A., Bhu, H., Steele, A., Fogel, M.L., 2009. High primary productivity and nitrogen cycling after the Paleoproterozoic phosphogenic event in the Aravalli Supergroup, India. Precambrian Res 171, 37–56.
- Papineau, D., Purohit, R., Fogel, M.L., Shields-Zhou, G.A., 2013. High phosphate availability as a possible cause for massive cyanobacterial production of oxygen in the Paleoproterozoic atmosphere. Earth Planet. Sci. Lett 362, 225–236.
- Partin, C.A., Lalonde, S.V., Planavsky, N.J., Bekker, A., Rouxel, O.J., Lyons, T.W., Konhauser, K.O., 2013. Uranium in iron formations and the rise of atmospheric oxygen. Chem. Geol 362, 82–90.
- Partin, C.A., Bekker, A., Planavsky, N.J., Lyons, T.W., 2015. Euxinic conditions recorded in the ca. 1.93 Ga Bravo Lake Formation, Nunavut (Canada): implications for oceanic redox evolution. Chem. Geol 417, 148–162.
- Pavlov, A.A., Kasting, J.F., 2002. Mass-independent fractionation of sulfur isotopes in Archean sediments: strong evidence for an anoxic Archean atmosphere. Astrobiology 2 (1), 27–41.
- Pennock, J.R., Velinsky, D.J., Ludlam, J.M., Sharp, J.H., Fogel, M.L., 1996. Isotopic fractionation of ammonium and nitrate during uptake by *Skeletonema costatum*: implications for δ¹⁵N dynamics under bloom conditions. Limnol. Oceanogr 41 (3), 451–459.
- Pinti, D.L., Hashizume, K., Matsuda, J.I., 2001. Nitrogen and argon signatures in 3.8 to 2.8 Ga metasediments: clues on the chemical state of the Archean ocean and the deep biosphere. Geochim. Cosmochim. Acta 65 (14), 2301–2315.
- Pinti, D.L., Hashizume, K., Sugihara, A., Massault, M., Philippot, P., 2009. Isotopic fractionation of nitrogen and carbon in Paleoarchean cherts from Pilbara craton, Western Australia: origin of ¹⁵N-depleted nitrogen. Geochim. Cosmochim. Acta 2009, 3819–3848.

- Planavsky, N.J., McGoldrick, P., Scott, C.T., Li, C., Reinhard, C.T., Kelly, A.E., Chu, X., Bekker, A., Love, G.D., Lyons, T.W., 2011. Widespread iron-rich conditions in the mid-Proterozoic ocean. Nature 477, 448–451.
- Planavsky, N.J., Bekker, A., Hofmann, A., Owens, J.D., Lyons, T.W., 2012. Sulfur record of rising and falling marine oxygen and sulfate levels during the Lomagundi event. Proc. Natl. Acad. Sci. 109 (45), 18300–18305.
- Planavsky, N.J., Asael, D., Hofmann, A., Reinhard, C.T., Lalonde, S.V., Knudsen, A., Wang, X., Ossa Ossa, F., Pecoits, E., Smith, A.J.B., Beukes, N.J., Bekker, A., Johnson, T.M., Konhauser, K., Lyons, T.W., Rouxel, O.J., 2014a. Evidence for oxygenic photosynthesis half a billion years before the Great Oxidation Event. Nat. Geosci.
- Planavsky, N.J., Reinhard, C.T., Wang, X., Thomson, D., McGoldrick, P., Rainbird, R.H., Johnson, T., Fischer, W.W., Lyons, T.W., 2014b. Low Mid-Proterozoic atmospheric oxygen levels and the delayed rise of animals. Science 346 (6209), 635–638.

 Plessen, B., Harlov, D.E., Henry, D., Guidotti, C.V., 2010. Ammonium loss and nitrogen iso-
- Plessen, B., Harlov, D.E., Henry, D., Guidotti, C.V., 2010. Ammonium loss and nitrogen isotopic fractionation in biotite as a function of metamorphic grade in metapelites from western Maine, USA. Geochim. Cosmochim. Acta 74, 4759–4771.
- Poulton, S.W., Canfield, D.E., 2005. Development of a sequential extraction procedure for iron: implications for iron partitioning in continentally derived particulates. Chem. Geol 214 (3), 209–221.
- Poulton, S.W., Canfield, D.E., 2011. Ferruginous conditions: a dominant feature of the ocean through Earth's history. Elements 7, 107–112.
- Poulton, S.W., Fralick, P.W., Canfield, D.E., 2004. The transition to a sulphidic ocean ~1.84 billion years ago. Nature 431, 173–177.
- Prokopenko, M.G., Hammond, D.E., Berelson, W.M., Bernhard, J.M., Scott, L., Douglas, R., 2006. Nitrogen cycling in the sediments of Santa Barbara basin and eastern subtropical North Pacific: nitrogen isotopes, diagenesis, and possible chemosymbiosis between two lithotrophs (Thioploca and Anammox) "riding on a glider". Earth Planet. Sci. Lett 242 (1–2), 186–204.
- Raghoebarsing, A.A., Pol, A., Van de Pas-Schoonen, K.T., Smolders, A.J., Ettwig, K.F., Rijpstra, W.I.C., Schouten, S., Sinninghe Damsté, J.S., Op den Camp, H.J.M., Jetten, M.S.M., Strous, M., 2006. A microbial consortium couples anaerobic methane oxidation to denitrification. Nature 440 (7086), 918–921.
- Raiswell, R., Buckley, F., Berner, R.A., Anderson, T.F., 1988. Degree of pyritization of iron as a paleoenvironmental indicator of bottom-water oxygenation. J. Sediment. Res 58 (5), 812–819.
- Rasmussen, B., Buick, R., 1999. Redox state of the Archean atmosphere: evidence from detrital heavy minerals in ca. 3250–2750 Ma sandstones from the Pilbara Craton, Australia. Geology 27 (2), 115–118.
- Rau, G.H., Arthur, M.A., Dean, W.E., 1987. ¹⁵N/¹⁴N variations in Cretaceous Atlantic sedimentary sequences: implications for past changes in marine nitrogen biogeochemistry. Earth Planet. Sci. Lett 82, 269–279.
- Raymond, J., Siefert, J.L., Staples, C.R., Blankenship, R.E., 2004. The natural history of nitrogen fixation. Mol. Biol. Evol 21 (3), 541–554.
- Reinhard, C.T., Raiswell, R., Scott, C.T., Anbar, A., Lyons, T.W., 2009. A late Archean sulfidic sea stimulated by early oxidative weathering of the continents. Science 326, 713–716
- Reinhard, C.T., Planavsky, N.J., Lyons, T.W., 2013a. Long-term sedimentary recycling of rare sulphur isotope anomalies. Nature 497 (7447), 100–103.
- Reinhard, C.T., Planavsky, N.J., Robbins, L.J., Partin, C.A., Gill, B.C., Lalonde, S.V., Bekker, A., Konhauser, K.O., Lyons, T.W., 2013b. Proterozoic ocean redox and biogeochemical stasis. Proc. Natl. Acad. Sci 110 (14), 5357–5362.
- Roberson, A.L., Roadt, J., Halevy, I., Kasting, J.F., 2011. Greenhouse warming by nitrous oxide and methane in the Proterozoic Eon. Geobiology 9, 313–320.
- Robinson, D., 2001. δ^{15} N as an integrator of the nitrogen cycle. Trends Ecol. Evol 16 (3), 153–162.
- Robinson, R.S., Kienast, M., Albuquerque, A.L., Altabet, M., Contreras, S., De Pol Holz, R., Dubois, N., Francois, R., Galbraith, E., Shu, T.-C., Ivanochko, T., Jaccard, S., Kao, S.-J., Kiefer, T., Kienast, S., Lehmann, M., Martinez, P., McCarthy, M., Moebius, J., Pedersen, T., Quan, T.M., Ryabenko, E., Schmittner, A., Schneider, R., Schneider-Mor, A., Shigemitsu, M., Sinclair, D., Somes, C., Studer, A., Thunell, R., Yang, J.-Y., 2012. A review of nitrogen isotopic alteration in marine sediments. Paleoceanography 27 (PA4203). http://dx.doi.org/10.1029/2012PA002321.
- Rooze, J., Meile, C., 2016. The effect of redox conditions and bioirrigation on nitrogen isotope fractionation in marine sediments. Geochim. Cosmochim. Acta 184, 227–239.
- Rosenfeld, J.K., 1979. Ammonium adsorption in nearshore anoxic sediments. Limnol. Oceanogr 24 (2), 356–364.
- Rosing, M.T., Frei, R., 2004. U-rich Archaean sea-floor sediments from Greenland—indications of >3700 Ma oxygenic photosynthesis. Earth Planet. Sci. Lett 217 (3), 237–244.
- Rudnick, R.L., Gao, S., 2014. Composition of the continental crust. Treatise Geochem 4, 1-51
- Sachs, J.P., Repeta, D.J., 1999. Oligotrophy and nitrogen fixation during eastern Mediterranean sapropel events. Science 286 (5449), 2485–2488.
- Sahoo, S.K., Planavsky, N.J., Kendall, B., Wang, X., Shi, X., Scott, C., Anbar, A.D., Lyons, T.W., Jiang, G., 2012. Ocean oxygenation in the wake of the Marinoan glaciation. Nature 489, 546-549.
- Saito, M.A., Sigman, D.M., Morel, F.M.M., 2003. The bioinorganic chemistry of the ancient ocean: the co-evolution of cyanobacterial metal requirements and biogeochemical cycles at the Archean–Proterozoic boundary? Inorg. Chim. Acta 356, 308–318.
- Sánchez-Baracaldo, P., Ridgwell, A., Raven, J.A., 2014. A Neoproterozoic transition in the marine nitrogen cycle. Curr. Biol 24 (6), 652–657.
- Schimmelmann, A., Lis, G.P., 2010. Nitrogen isotopic exchange during maturation of organic matter. Org. Geochem 41 (1), 63–70.
- Schoepfer, S.D., Henderson, C.M., Garrison, G.H., Ward, P.D., 2012. Cessation of a productive coastal upwelling system in the Panthalassic Ocean at the Permian–Triassic Boundary. Palaeogeogr. Palaeoclimatol. Palaeoecol 313-314, 181–188.

- Schoepp-Cothenet, B., Van Lis, R., Atteia, A., Baymann, F., Capowiez, L., Ducluzeau, A.-L., Duval, S., Brink, F.T., Russell, M.J., Nitschke, W., 2012. On the universal core of bioenergetics. Biochim. Biophys. Acta Bioenerg. 1827, 79–93.
- Schoonen, M.A., Xu, Y., 2001. Nitrogen reduction under hydrothermal vent conditions: implications for the prebiotic synthesis of CHON compounds. Astrobiology 1 (2), 133–142.
- Schröder, S., Grotzinger, J.P., 2007. Evidence for anoxia at the Ediacaran–Cambrian boundary: the record of redox-sensitive trace elements and rare earth elements in Oman. I. Geol. Soc. 164 (1), 175–187.
- Schröder, S., Bekker, A., Beukes, N.J., Strauss, H., Van Niekerk, H.S., 2008. Rise in seawater sulphate concentration associated with the Paleoproterozoic positive carbon isotope excursion: evidence from sulphate evaporites in the ~2.2–2.1 Gyr shallow-marine Lucknow Formation, South Africa. Terra Nova 20 (2), 108–117.
- Schroeder, P.A., McLain, A.A., 1998. Illite-smectites and the influence of burial diagenesis on the geochemical cycling of nitrogen. Clay Miner 33 (4), 539–546.
- Scott, C., Lyons, T.W., Bekker, A., Shen, Y., Poulton, S.W., Chu, X., Anbar, A.D., 2008. Tracing the stepwise oxygenation of the Proterozoic ocean. Nature 452, 456–459.
- Scott, C.T., Bekker, A., Reinhard, C.T., Schnetger, B., Krapez, B., Rumble III, D., Lyons, T.W., 2011. Late Archean euxinic conditions before the rise of atmospheric oxygen. Geology 39 (2), 119–122.
- Scott, C., Wing, B.A., Bekker, A., Planavsky, N.J., Medvedev, P., Bates, S.M., Yun, M., Lyons, T.W., 2014. Pyrite multiple-sulfur isotope evidence for rapid expansion and contraction of the early Paleoproterozoic seawater sulfate reservoir. Earth Planet. Sci. Lett 389, 95–104.
- Sephton, M.A., Amor, K., Franchi, I.A., Wignall, P.B., Newton, R., Zonneveld, J.-P., 2002. Carbon and nitrogen isotope disturbances and an end-Norian (Late Triassic) extinction event. Geology 30 (12), 1119–1122.
- Shao, M.F., Zhang, T., Fang, H.H.P., 2010. Sulfur-driven autotrophic denitrification: diversity, biochemistry, and engineering applications. Appl. Microbiol. Biotechnol 88 (5), 1027–1042.
- Shen, Y., Knoll, A.H., Walter, M.R., 2003. Evidence for low sulphate and anoxia in a mid-Proterozoic marine basin. Nature 423, 632–635.
- Siebert, C., Kramers, J.D., Meisel, T., Morel, P., Naegler, T.F., 2005. PGE, Re–Os, and Mo isotope systematics in Archean and early Proterozoic sedimentary systems as proxies for redox conditions of early Earth. Geochim. Cosmochim. Acta 69 (7), 1787–1801.
- Sigman, D.M., Karsh, K.L., Casciotti, K.L., 2009. Ocean Process Tracers: Nitrogen Isotopes in the Ocean, Encyclopedia of Ocean Science. Elsevier, Amsterdam.
- Singireddy, S., Gordon, A.D., Smirnov, A., Vance, M.A., Schoonen, M.A., Szilagyi, R.K., Strongin, D.R., 2012. Reduction of nitrite and nitrate to ammonium on pyrite. Orig. Life Evol. Biosph 42 (4), 275–294.
- Smirnov, A., Hausner, D., Laffers, R., Strongin, D.R., Schoonen, M.A., 2008. Abiotic ammonium formation in the presence of Ni–Fe metals and alloys and its implications for the Hadean nitrogen cycle. Geochem. Trans 9 (5). http://dx.doi.org/10.1186/1467-4866-0-5
- Som, S.M., Catling, D.C., Harnmeijer, J.P., Polivka, P.M., Buick, R., 2012. Air density 2.7 billion years ago limited to less than twice modern levels by fossil raindrop imprints. Nature 484 (7394), 359–362.
- Som, S.M., Buick, R., Hagadorn, J.W., Blake, T.S., Perreault, J.M., Harnmeijer, J.P., Catling, D., 2016. Earth's air pressure 2.7 billion years ago constrained to less than half of modern levels. Nat. Geosci 9, 448–451.
- Somes, C.J., Schmittner, A., Galbraith, E.D., Lehmann, M.F., Altabet, M.A., Montoya, J.P., Letelier, R.M., Mix, A.C., Bourbonnais, A., Eby, M., 2010. Simulating the global distribution of nitrogen isotopes in the ocean. Glob. Biogeochem. Cycles 24 (4). http://dx.doi. org/10.1029/2009GB003767.
- Sørensen, J., 1978. Capacity for denitrification and reduction of nitrate to ammonia in a coastal marine sediment. Appl. Environ. Microbiol 35 (2), 301–305.
- Sperling, E.A., Halverson, G.P., Knoll, A.H., Macdonald, F.A., Johnston, D.T., 2013. A basin redox transect at the dawn of animal life. Earth Planet. Sci. Lett 371, 143–155.
- Sperling, E.A., Rooney, A.D., Hays, L., Sergeev, V.N., Vorob'eva, N.G., Sergeeva, N.D., Selby, D., Johnston, D.T., Knoll, A.H., 2014. Redox heterogeneity of subsurface waters in the Mesoproterozoic ocean. Geobiology 12 (5), 373–386.
- Sperling, E.A., Wolock, C.J., Morgan, A.S., Gill, B.C., Kunzmann, M., Halverson, G.P., Macdonald, F.A., Knoll, A.H., Johnston, D.T., 2015. Statistical analysis of iron geochemical data suggests limited late Proterozoic oxygenation. Nature 523, 451–454.
- Strous, M., Fuerst, J.A., Kramer, E.H., Logemann, S., Muyzer, G., van de Pas-Schoonen, K.T., Webb, R., Kuenen, G., Jetten, M.S., 1999. Missing lithotroph identified as new planctomycete. Nature 400 (6743), 446–449.
- Strous, M., Pelletier, E., Mangenot, S., Rattei, T., Lehner, A., Taylor, M.W., Horn, M., Daims, H., Bartol-Mavel, D., Wincker, P., Barbe, V., Fonknechten, N., Vallenet, D., Segurens, B., Schenowitz-Truong, C., Medigue, C., Collingro, A., Snel, B., Dutilh, B.E., Op den Camp, H.J.M., van der Drift, C., Cirpus, I., van den Pas-Schoonen, K.T., Harhangi, H.R., van Niftrik, L., Schmidt, M., Keltjens, J., Van de Vossenberg, J., Kartal, B., Meier, H., Frishman, D., Huynen, M.A., Mewes, H.-W., Weissenbach, J., Jetten, M.S., Wagner, M., Le Paslier, D., 2006. Deciphering the evolution and metabolism of an anammox bacterium from a community genome. Nature 440 (7085), 790–794.
- Stüeken, E.E., 2013. A test of the nitrogen-limitation hypothesis for retarded eukaryote radiation: nitrogen isotopes across a Mesoproterozoic basinal profile. Geochim. Cosmochim. Acta 120, 121–139.
- Stüeken, E.E., 2016. Nitrogen in ancient mud: a biosignature? Astrobiology 16 (9). http://dx.doi.org/10.1089/ast.2016.1478.
- Stüeken, E.E., Catling, D.C., Buick, R., 2012. Contributions to late Archaean sulphur cycling by life on land. Nat. Geosci 5, 722–725.
- Stüeken, E.E., Buick, R., Anbar, A.D., 2015a. Selenium isotopes support free O₂ in the latest Archean. Geology 43 (3), 259–262.
- Stüeken, E.E., Buick, R., Guy, B.M., Koehler, M.C., 2015b. Isotopic evidence for biological nitrogen fixation by Mo-nitrogenase at 3.2 Gyr. Nature 520, 666–669.

- Stüeken, E.E., Buick, R., Schauer, A.J., 2015c. Nitrogen isotope evidence for alkaline lakes on late Archean continents. Earth Planet. Sci. Lett 411, 1–10.
- Stüeken, E.E., Kipp, M.A., Koehler, M.C., Schwieterman, E.W., Johnson, B., Buick, R., 2016. Modeling atmospheric pN₂ over geologic time: implications for atmospheric biosignatures. Astrobiology in review.
- Stumm, W., Morgan, J.J., 1996. Aquatic Chemistry. John Wiley & Sons, Inc.
- Summers, D.P., Chang, S., 1993. Prebiotic ammonia from reduction of nitrite by iron (II) on the early Earth. Nature 365, 630–633.
- Summons, R.E., Brassell, S.C., Eglinton, G., Evans, E., Horodyski, R.J., Robinson, N., Ward, D.M., 1988. Distinctive hydrocarbon biomarkers from fossiliferous sediment of the Late Proterozoic Walcott Member, Chuar Group, Grand Canyon, Arizona. Geochim. Cosmochim. Acta 52 (11). 2625–2637.
- Svensen, H., Bebout, G., Kronz, A., Li, L., Planke, S., Chevallier, L., Jamtveit, B., 2008. Nitrogen geochemistry as a tracer of fluid flow in a hydrothermal vent complex in the Karoo Basin, South Africa. Geochim. Cosmochim. Acta 72, 4929–4947.
- Sverdrup, H.U., Johnson, M.W., Fleming, R.H., 1942. The Oceans: Their Physics, Chemistry, and General Biology, 7. Prentice Hall, New York.
- Talbot, M.R., Johannessen, T., 1992. A high resolution palaeoclimatic record for the last 27,500 years in tropical west Africa from the carbon and nitroen isotopic composition of lacustrine organic matter. Earth Planet. Sci. Lett 110, 23–37.
- Tesdal, J.E., Galbraith, E.D., Kienast, M., 2013. Nitrogen isotopes in bulk marine sediment: linking seafloor observations with subseafloor records. Biogeosciences 10 (1), 101–118
- Thamdrup, B., Dalsgaard, T., 2000. The fate of ammonium in anoxic manganese oxide-rich marine sediment. Geochim. Cosmochim. Acta 64 (24), 4157–4164.
- Thamdrup, B., Dalsgaard, T., Revsbech, N.P., 2012. Widespread functional anoxia in the oxygen minimum zone of the Eastern South Pacific. Deep-Sea Res. I Oceanogr. Res. Pap 65, 36–45
- Thomazo, C., Papineau, D., 2013. Biogeochemical cycling of nitrogen on the early Earth. Elements 9 (5), 345–351.
- Thomazo, C., Ader, M., Phillippot, P., 2011. Extreme ¹⁵N-enrichment in 2.72-Gyr-old sediments: evidence for a turning point in the nitrogen cycle. Geobiology 9, 107–120.
- Thunell, R.C., Sigman, D.M., Muller-Karger, F., Astor, Y., Varela, R., 2004. Nitrogen isotope dynamics of the Cariaco Basin, Venezuela. Glob. Biogeochem. Cycles 18 (3). http://dx.doi.org/10.1029/2003GB002185.
- Tian, F., Kasting, J.F., Zahnle, K., 2011. Revisiting HCN formation in Earth's early atmosphere. Earth Planet. Sci. Lett 308 (3), 417–423.
- Ueno, Y., Yoshioka, H., Maruyama, S., Isozaki, Y., 2004. Carbon isotopes and petrography of kerogens in ~3.5-Ga hydrothermal silica dikes in the North Pole area, Western Australia. Geochim. Cosmochim. Acta 68 (3), 573–589.
- Van de Graaf, A.A., Mulder, A., de Bruijn, P., Jetten, M.S., Robertson, L.A., Kuenen, J.G., 1995. Anaerobic oxidation of ammonium is a biologically mediated process. Appl. Environ. Microbiol 61 (4), 1246–1251.
- van Zuilen, M.A., Mathew, K., Wopenka, B., Lepland, A., Marti, K., Arrhenius, G., 2005. Nitrogen and argon isotopic signatures in graphite from the 3.8-Ga-old Isua Supracrustal Belt, Southern West Greenland. Geochim. Cosmochim. Acta 69 (5), 1241-1252.
- von Damm, K.L., 1990. Seafloor hydrothermal activity: black smokers chemistry and chimneys. Annu. Rev. Earth Planet. Sci 18, 173–204.
- Wang, X., Shi, X., Tang, D., Zhang, W., 2013. Nitrogen isotope evidence for redox variations at the Ediacaran–Cambrian transition in South China. J. Geol 121 (5), 489–502.
- Ward, B., 2012. The global nitrogen cycle. In: Knoll, A.H., Canfield, D.E., Konhauser, K.O. (Eds.), Fundamentals of Geobiology. Blackwell Publishing Ltd.
- Waser, N.A.D., Harrison, P.J., Nielsen, B., Calvert, S.E., Turpin, D.H., 1998. Nitrogen isotope fractionation during the uptake and assimilation of nitrate, nitrite, ammonium, and urea by a marine diatom. Limnol. Oceanogr 43 (2), 215–224.
- Weber, K.A., Picardal, F.W., Roden, E.E., 2001. Microbially catalyzed nitrate-dependent oxidation of biogenic solid-phase Fe (II) compounds. Environ. Sci. Technol 35 (8), 1644–1650
- Weber, K.A., Achenbach, L.A., Coates, J.D., 2006. Microorganisms pumping iron: anaerobic microbial iron oxidation and reduction. Nat. Rev. Microbiol 4 (10), 752–764.
- Wille, M., Kramers, J.D., Naegler, T.F., Beukes, N.J., Schroeder, S., Meisel, T., Lacassie, J.P., Voegelin, A.R., 2007. Evidence for a gradual rise of oxygen between 2.6 and 2.5 Ga from Mo isotopes and Re-PGE signatures in shales. Geochim. Cosmochim. Acta 71, 2417–2435.
- Yamaguchi, K.E., 2002. Geochemistry of Archean-Paleoproterozoic Black Shales: The Early Evolution of the Atmosphere, Oceans, and Biosphere. Pennsylvania State University 485 pp.
- Yui, T.-F., Kao, S.-J., Wu, T.-W., 2009. Nitrogen and N-isotope variation during low-grade metamorphism of the Taiwan mountain belt. Geochem. J 43, 15–27.
- Zahnle, K.J., 1986. Photochemistry of methane and the formation of hydrocyanic acid (HCN) in the Earth's early atmosphere. J. Geophys. Res.-Atmos 91 (D2), 2819–2834.
- Zerkle, A.L., House, C.H., Cox, R.P., Canfield, D.E., 2006. Metal limitation of cyanobacterial N₂ fixation and implications for the Precambrian nitrogen cycle. Geobiology 4 (4), 285–297.
- Zerkle, A., Junium, C.K., Canfield, D.E., House, C.H., 2008. Production of ¹⁵N-depleted biomass during cyanobacterial N₂-fixation at high Fe concentrations. J. Geophys. Res 113. http://dx.doi.org/10.1029/2007JG000651.
- Zerkle, A.L., Claire, M.W., Domagal-Goldman, S.D., Farquhar, J., Poulton, S.W., 2012. A bistable organic-rich atmosphere on the Neoarchaean Earth. Nat. Geosci 5, 359–363.
- Zhang, X., Sigman, D.M., Morel, F.M., Kraepiel, A.M., 2014. Nitrogen isotope fractionation by alternative nitrogenases and past ocean anoxia. Proc. Natl. Acad. Sci 111 (13), 4782–4787.